# Invitation to Search or Purchase? Optimal Multi-attribute Advertising

Yunfei (Jesse) Yao\*

(The Chinese University of Hong Kong)

August 2024

<sup>\*</sup> I thank J. Miguel Villas-Boas, Yuichiro Kamada, Xinyu Cao, Ganesh Iyer, Tony Ke, Chenxi Liao, Zihao Zhou, and seminar participants at the Bay Area Marketing Symposium, the Berkeley/Columbia/Duke/MIT/Northwestern IO Theory Conference and Berkeley Econ Theory Lunch for constructive comments. All errors are my own. E-mail address: jesseyao@cuhk.edu.hk.

## Abstract

When considering whether or not to buy a product, consumers often evaluate different attributes of it. This learning process requires both time and effort, which incurs costs for the consumer. To encourage consumers to either purchase the product or continue seeking information instead of abandoning their search, firms may provide information through advertising. This paper studies the firm's optimal choice of advertising content and the role of advertising for a two-attribute product. If the firm advertises one attribute, the consumer faces a one-dimensional search problem because she is uncertain about only the other attribute. If the firm does not advertise, the consumer faces a two-dimensional search problem because she is uncertain about both attributes. Given the consumer's search strategy under different advertising strategies, we characterize the optimal advertising strategy. The firm does not advertise if the consumer's prior beliefs about both attributes are extreme. No advertising serves as an invitation to search when the belief is high and as an invitation to purchase when the belief is very high. Otherwise, it advertises the worse attribute if the consumer is optimistic enough about the worse attribute, and advertises the worse attribute if the consumer is less optimistic about it. In such cases, the role of advertising is non-monotonic in the belief due to different binding incentives of the firm in different belief regions.

## 1 Introduction

When considering whether or not to buy a product, consumers often evaluate different attributes of it. For example, an incoming college student choosing a laptop can learn about the operating system, weight, exterior design, warranty, and other attributes before making a final decision. This learning process requires both time and effort, which incurs costs for the consumer. To encourage consumers to either purchase the product or continue seeking information instead of abandoning their search, firms may provide information through advertising. This leads to several managerial decisions for the firm.

Advertising can raise consumers' interest in the product if their preference aligns with the advertised product information. For instance, a car buyer who values electronic entertainment systems might be more inclined toward Tesla if the company highlights its interior design featuring a large screen. Conversely, advertising may also create a negative impression, potentially deterring a sale. For example, a different buyer who prefers the mechanical feel of a car might lose interest in Tesla after seeing the same advertisement, due to the absence of traditional mechanical components. Therefore, the firm must first determine whether to engage in advertising at all. If the firm opts to advertise, it must carefully select the content of the advertisement. Given the limited bandwidth of advertising, the firm cannot communicate all available information to the consumer, necessitating a decision on which attributes to emphasize. For example, Tesla can focus on its interior design or its auto-pilot system in a 20-second TV ad, but not both. Finally, advertising can serve different purposes: it might drive an immediate purchase or prompt further search. Ultimately, this paper seeks to address the following questions:

- 1. Whether the firm wants to advertise or not?
- 2. What is the optimal advertising content which attribute should the firm advertise?
- 3. What is the role of advertising? Does the firm want to invite the consumer to purchase the product directly or to search for additional information?

To answer the above questions, this paper considers a consumer deciding whether or not to purchase a good. The good has two attributes, each with independent values. The payoff of purchasing the good is the total value of these attributes minus the price. We focus on the horizontal match between the attributes and the consumer's tastes/needs. The value of each attribute is one if it is a good match and zero if it is a bad match. The consumer initially does not know the actual value of either attribute but holds a prior belief about the value of each. The firm can reveal the value of the attribute by informative advertising. Due to the limited bandwidth of ads, the firm can disclose the value of at most one attribute (Shapiro 2006, Bhardwaj et al. 2008, Mayzlin and Shin 2011). After seeing the ad, the consumer knows the value of the advertised attribute but still has uncertainty about the unadvertised attribute(s). She can incur a cost to search for additional information before making a decision. If the firm advertises one attribute, then the consumer may only search for information about the other attribute. If the firm chooses not to advertise, then the consumer may search for information about either attribute.

We first characterize the consumer's optimal search strategy for a given advertising strategy. If the firm advertises one attribute, the consumer faces a one-dimensional search problem because she is uncertain about only the other attribute. The consumer will stop searching and buy the good if she becomes sufficiently optimistic about the unadvertised attribute. Conversely, she will stop searching without purchasing if her assessment becomes too pessimistic. When her belief about the unadvertised attribute is in between, she will search for more information. If the firm does not advertise, the consumer faces a two-dimensional search problem because she is uncertain about both attributes. We characterize the search region by a set of ordinary differential equations for intermediate beliefs and by a system of equations for extreme beliefs. It is always optimal for the consumer to search for the attribute about which the consumer has greater uncertainty, due to the faster speed of learning. The consumer only searches for one attribute if she holds a strong prior belief about one of the attributes, and may search for both attributes otherwise. In the car purchasing example, a consumer might not investigate the design of a Tesla due to its well-known styling and focus instead on other attributes.<sup>1</sup> In contrast, a consumer considering a pre-order from Faraday Future, a new electric car manufacturer, likely faces significant uncertainty about all aspects and might investigate every attribute. We also find that it may be optimal for the consumer

<sup>&</sup>lt;sup>1</sup> For example, the consumer may know how Tesla looks like by observing her friend's Tesla before searching for any information about it.

to revisit a previously searched attribute after searching for the other attribute.

Given the consumer's search strategy, we then study the optimal advertising strategy. The firm faces two trade-offs. The first trade-off is whether or not to advertise. The firm benefits from a higher likelihood of purchase if the advertised attribute turns out to be good and moves up the consumer's overall evaluation of the product. However, the consumer will quit if the advertised attribute is bad. In such cases, the firm suffers from no chance of selling the product. So, it is not obvious whether the firm should advertise. The second trade-off is whether to advertise the better attribute (the attribute with a higher prior belief) or the worse attribute (the attribute with a lower prior belief). Because the consumer will not be interested in the product if the advertised attribute is bad, the firm has a higher chance of keeping the consumer interested by advertising the better attribute. The downside is that, conditional on the advertised attribute being good, the consumer's overall evaluation of the product is lower if the firm advertises the better attribute than if the firm advertises the worse attribute. The conditional purchasing probability is lower if the firm advertises the better attribute. It is also not obvious whether the firm should advertise the better or the worse attribute.

We find that the firm will not advertise if the consumer's prior beliefs about both attributes are extreme. If the consumer is very optimistic about both attributes, she will purchase the product for sure or with a very high likelihood. So, the firm does not have an incentive to advertise. No advertising serves as an invitation to search when the belief is high and as an invitation to purchase when the belief is very high. If the consumer is very pessimistic about both attributes, she will never purchase the product even if she knows that one attribute is good. So, the firm does not advertise as well.

If the consumer's prior belief is milder, the firm benefits from advertising. It will advertise the better attribute if the consumer is optimistic enough about the worse attribute, and will advertise the worse attribute if the consumer is less optimistic about it. Suppose the consumer is more optimistic about attribute one than about attribute two. When the prior belief about attribute one is moderate, the firm advertises attribute two to invite the consumer to search for more information. When the prior belief about attribute one is high, the role of advertising is *non-monotonic* in the prior belief about attribute two. When the prior belief about attribute two to invite the consumer to search for more information.

to invite the consumer to directly purchase the product. When the prior belief is higher, the firm advertises attribute one to invite the consumer to search for more information. When the prior belief is even higher, the firm advertises attribute one to invite the consumer to directly purchase the product. The non-monotonicity is driven by different incentives of the firm in different belief regions. When the consumer is very pessimistic about an attribute, the firm's binding incentive is to convince the consumer to consider the product after seeing the ad. In contrast, when the consumer has a less extreme belief about that attribute, the firm's binding incentive is to avoid or reduce the amount of wasted beliefs upon conversion.

#### **Related Literature**

This paper investigates a firm's strategy for information disclosure through advertising. Researchers have begun to consider the informational role of advertising since Nelson (1974). One stream of literature on informative advertising explores scenarios where advertising is the consumer's sole source of information (Butters 1977, Grossman and Shapiro 1984, Villas-Boas 1993, 1994, Lewis and Sappington 1994, Meurer and Stahl 1994, Stahl 1994, Roy 2000, Esteban et al. 2001, Shaffer and Zettelmeyer 2004, 2009, Soberman 2004, Anderson and Renault 2009, Amaldoss and He 2010, 2016, Kuksov and Lin 2010, Kuksov et al. 2013, 2017, Shen and Villas-Boas 2018, Chatterjee and Zhou 2021, Lauga et al. 2022). In contrast to most studies, where firms provide signals about the overall product value, Sun (2011) examines a seller's disclosure incentives for products with multiple attributes. Assuming that the firm discloses all the information or nothing. it shows that the unraveling result obtained by Grossman (1981) and Milgrom (1981) no longer holds if the product has a vertical attribute and a horizontal one. The Consumer's only source of product information comes from the firm in the aforementioned literature. However, in reality, consumers can seek additional information after viewing advertisements. Recognizing this, another line of research on informative advertising studies the case where consumers can acquire further information post-advertisement (Shin 2005, Anderson and Renault 2006, Mayzlin and Shin 2011, Wang 2017, Berman et al. 2023).

Despite the extensive literature on informative advertising, there is still considerable scope for exploring the specific content of advertisements. In early work, advertising raises consumer awareness of a product, with the information either pertaining to the existence of the product or providing complete details about it. However, the assumption of full information disclosure may be impractical due to advertising's limited bandwidth or sub-optimal due to strategic considerations. The seminal paper by Anderson and Renault (2006) makes one of the first attempts to consider partial information disclosure through advertising. The authors demonstrate that it can be optimal for the firm to provide a binary signal indicating whether the product match value exceeds a certain threshold. However, they also note the challenges of feasibly and credibly conveying such partial information due to constraints in information transmission. Recent papers using the Bayesian persuasion framework to study the abstract design of advertising content (Yao 2023, Shin and Wang 2024) also abstract away from the issue of how to communicate partial information in practice.

This paper contributes to the literature by examining the choice of specific and feasible advertising content while allowing for the possibility of consumer search. To achieve such goals, we explicitly model multiple attributes of a product in the advertising and search problems. The optimal advertising strategy - specifically, which attribute to advertise - is both managerially relevant and straightforward to implement in practice. Our research closely relates to Mayzlin and Shin (2011). They consider a setting where, by searching for information after seeing the ad, the consumer can obtain an additional and exogenously given signal about product quality. Our paper differs from theirs in several ways. First, while their paper focuses on vertical quality and the advertising strategy is driven by signaling the firm's private information, we concentrate on horizontal quality, with the advertising strategy influenced by differences between one-dimensional search with advertising and two-dimensional search without it. Second, the consumer can only search once and observe an aggregate signal about the firm's quality in Mayzlin and Shin (2011). This is because their paper focuses on whether the firm should advertise attribute information or not rather than which specific attribute should be advertised.<sup>2</sup> We model the search process in detail so that the consumer chooses what attribute and how long to search. This allows us to study which specific attribute the firm should advertise. Third, by modeling each attribute in detail, we can study the optimal advertising content within a broader range of product characteristics, accounting for

 $<sup>^{2}</sup>$  More specifically, the firm can advertise either attribute when both attributes are high-quality and will only advertise the high-quality attribute if only one of the attributes is high-quality. In either case, which attribute to advertise is not a strategic choice.

any prior beliefs about each attribute. This leads to new insights about the choice of advertising content and the role of advertising.

This paper is related to the literature on how consumers with limited attention allocate their attention to different attributes or options. Existing literature mainly looks at cases where the search prominence or search order is exogenously given (Arbatskaya 2007, Armstrong et al. 2009, Xu et al. 2010, Armstrong and Zhou 2011, Bar-Isaac et al. 2012, Bordolo et al. 2013, Kőszegi and Szeidl 2013, Branco et al. 2016, Zhu and Dukes 2017, Jeziorski and Moorthy 2018, Ke and Lin 2020). In this paper, we endogenize the optimal attribute to search from the consumer's perspective. Instead of assuming that the consumer knows the value of each attribute or learns it instantly, as is common in this literature, the Bayesian decision-maker in our model gradually learns the value from noisy signals. So, the relative importance of the attributes may change as the consumer gathers more information.

This paper also fits into the literature on optimal information acquisition, particularly consumer search. Following seminal papers by Stigler (1961) and Weitzman (1979), numerous papers have studied the optimal search problem under either simultaneous or sequential search (e.g., Moscarini and Smith 2001, Kuksov and Vilas-Boas 2010, Branco et al. 2012, Liu and Dukes 2013, Dukes and Liu 2016, Ke et al. 2016, Ke and Villas-Boas 2019, and Jerath and Ren 2023, Pease 2023, Chaimanowong et al. 2024). In these studies, the relative importance of different alternatives is typically exogenous. Consumers randomly choose an attribute to search. In our model, the consumer strategically decides when to search and which attribute to focus on. More importantly, both the attention allocation and the information acquisition literature mainly study the decisionmaker's optimal strategy, whereas we focus on the firm's advertising strategy.

The remainder of the paper is organized as follows. Section 2 presents the main model. Section 3 solves the consumer's search strategy. Section 4 characterizes the firm's equilibrium advertising strategy. Section 5 concludes.

## 2 Model

There is a firm and a consumer. Both are risk-neutral. The consumer considers whether to purchase a product or not. The product has two attributes, each with independent values. The product's value to the consumer is the sum of the values of these attributes,  $U = U_1 + U_2$ . This paper focuses on the horizontal match between the attributes and the consumer's tastes/needs. The value of each attribute is one if it is a good match and zero if it is a bad match. Given our focus on horizontal preferences rather than vertical ones, we assume the firm does not have private information about the value of the attribute, and thereby the consumer and the firm share a common prior belief about the likelihood that attribute *i* is a good match, denoted by  $\mu_i(0)$ .<sup>3</sup> The price *p* is given exogenously because we want to focus on the role of information in this paper. This modeling choice of abstracting away from endogenous pricing has also been adopted by other papers in the advertising literature (e.g., Wernerfelt 1990, Kuksov et al. 2013). We assume that the marginal cost of producing the product is sufficiently high, and thus the price is high enough  $(p \geq 3/2)$ , so that the consumer will decide not to purchase the product for any pair of beliefs  $(\mu_1, \mu_2)$  if  $\mu_1 + \mu_2 \leq 1$ . Therefore, we restrict our attention to the case where  $\mu_1 + \mu_2 > 1$ .

The firm can reveal the value of the attribute by informative advertising. Due to the limited bandwidth of ads, we assume that the firm can disclose the value of at most one attribute (Shapiro 2006, Bhardwaj et al. 2008, Mayzlin and Shin 2011). We consider the case in which the consumer knows exactly whether an attribute is a good match or not if the firm advertises that attribute. The firm can provide a noisy signal which does not fully resolve the uncertainty. However, the full disclosure setup gives us the sharpest results and has been widely adopted in the literature.

The consumer has the option to learn more about the attributes via costly learning after seeing the ads. If the firm advertises one attribute, then the consumer may only search for information about the other attribute. If the firm chooses not to advertise, then the consumer may search for information about either attribute. Due to limited attention, we assume that the consumer can

 $<sup>^{3}</sup>$  There are two common setups in the advertising literature. Firms usually do not have private information if the focus is on the horizontal match between the product's characteristics and the consumers' taste (a few papers assume instead that both the firm and the consumer have private information). Firms usually have private information if the focus is on the vertical quality of the product/attributes. In such cases, advertising also has a signaling role. Renault (2015) is an excellent survey of both strands of literature.

only search for information about one attribute at a time. If the consumer opts to search, she also needs to decide which specific attribute to investigate at a given time. The decision-making process ends when the consumer makes a purchasing decision.

Each attribute of the product consists of numerous sub-attributes. So, the consumer cannot learn everything about an attribute with a single evaluation. For instance, if a consumer wishes to learn about the design of a car (an attribute), she might start by looking at an image online to determine the car's exterior color (a sub-attribute). However, she will need to invest additional effort to learn about other sub-attributes, such as the wheel size or the seat material. Given the complexity of modern products, each attribute often includes so many sub-attributes that it becomes impossible for the consumer to fully learn everything. To model this gradual learning process, we assume that the consumer receives noisy signals about an attribute by incurring a flow cost of c. Let  $T_i(t)$  denote the cumulative time the consumer spent searching for attribute i up to time t. We represent the signal,  $S_i$ , as a Brownian motion, where  $W_i$  are independent Wiener processes:

$$dS_i(t) = U_i dT_i(t) + \sigma dW_i(T_i(t))$$

In the above expression, the first term is driven by the true value,  $U_i$ , while the second term represents the noise. The parameter  $\sigma$  is a measure of the level of signal noise - a larger  $\sigma$  indicates a noisier signal due to the higher relative weight of the noise term. The consumer is more likely to observe a larger signal realization if the attribute is good, as the first term continuously increases over time when  $U_i = 1$ . This continuous-time model of Bayesian learning about a binary state has been widely used to study information acquisition (Ke and Villas-Boas 2019, Morris and Strack 2019, Liao 2021), experimentation (Bolton and Harris 1999, Moscarini and Smith 2001), and decision times (Fudenberg et al. 2018). It effectively captures the gradual learning feature and offers tractable analysis. The gradual learning set up in this paper is standard, except that the consumer endogenously chooses which attribute to search for at any given time rather than randomly searching for an attribute.

Based on the received signals, the consumer continuously updates her belief about the value of each attribute according to Bayes' rule. This belief evolution can be characterized by the following ordinary differential equation:

$$d\mu_i(t) = \frac{1}{\sigma^2} \mu_i(t) [1 - \mu_i(t)] \{ dS_i(t) - \mu_i dT_i(t) \},$$
(1)

where  $\mu_i$  is the expected value of attribute *i* based on the observed information up to time *t*. A higher  $\sigma$  results in slower belief updating due to noisier signals. If  $\mu_i$  is closer to 1/2, there is more uncertainty about attribute *i*, leading to faster updates in belief. If  $dS_i(t) - \mu_i dT_i(t) > 0$ , the signal's increasing speed is higher than the current belief about attribute *i*, and therefore the true value is more likely to be good ( $U_i = 1$ ). So, the consumer will increase her belief about this attribute. Conversely, if the signal increases more slowly, the consumer will decrease her belief. This belief updating process also implies that the consumer's belief about an attribute remains unchanged when she searches for information about the other attribute.

## **3** Consumer's Search Strategy

We solve the model by backward induction. In this section, we first look at the consumer's search strategy for a given advertising strategy.

#### 3.1 The Firm Advertises One Attribute

Suppose the firm advertises attribute  $i \in \{1, 2\}$ . The value of attribute i,  $U_i$ , becomes 1 with probability  $\mu_i$  and 0 with probability  $1 - \mu_i$ .<sup>4</sup> The consumer may only search for information about the other attribute  $j \neq i$ . She faces a one-dimensional search problem. The consumer can make a decision right away or search for information about the other attribute. From the consumer's perspective, her problem is equivalent to considering a single-attribute product whose value is  $U_j$  and whose price is  $p' := p - U_i$ . One can see that the consumer will quit if  $U_i = 0$ . So, we only need to investigate the case in which  $U_i = 1$  (p' becomes p - 1). The optimal search strategy has been shown by Ke and Villas-Boas (2019). There exists  $0 < \underline{\mu}_j < \overline{\mu}_j < 1$  such that the consumer searches for more information if  $\mu_j \in (\underline{\mu}_j, \overline{\mu}_j)$ , purchases the product if  $\mu_j \ge \overline{\mu}_j$ , and quits if  $\mu_j \le \underline{\mu}_j$ . Figure 1 illustrates a sample path of the signals and belief evolution when both attributes are good

<sup>&</sup>lt;sup>4</sup> We denote  $\mu_i(0)$  by  $\mu_i$  to simplify the notation in this section.

and the firm advertises the second attribute. The consumer knows from advertising that attribute two is good and has uncertainty about only attribute one. She thus searches for information about attribute one, continuously receiving signals about it. Her belief goes up and down initially because she receives both positive and negative signals. After a period of time, the consumer has received sufficient positive signals and becomes confident enough that attribute one is also good. Therefore, she stops searching and purchases the product.

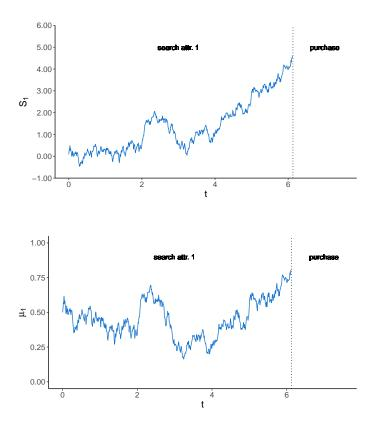


Figure 1: Sample Paths of the Signals and Beliefs When the Firm Advertises Attribute Two for  $U_1 = 1, U_2 = 1, \mu_1(0) = 0.5, \mu_2(0) = 0.5$ , and  $\sigma = 1$ .

In the search region  $(\underline{\mu}_j < \mu_j < \overline{\mu}_j)$ , the value function is determined by:

$$\frac{\mu_j^2 (1-\mu_j)^2}{2\sigma^2} W''(\mu_j) - c = 0$$
  
$$\Rightarrow \ W(\mu_j) = 2\sigma^2 c(1-2\mu_j) \ln \frac{1-\mu_j}{\mu_j} + K_1 \mu_j + K_2$$

where  $K_1$  and  $K_2$  are two unknown constants to be determined. Because  $W(\underline{\mu}_j) = W'(\underline{\mu}_j) = 0$ ,

 $W(\bar{\mu}_j) = \bar{\mu}_j - p'$ , and  $W'(\bar{\mu}_j) = 1$ , value matching and smooth pasting at  $\underline{\mu}_j$  and  $\bar{\mu}_j$  determine  $K_1$ ,  $K_2$ , and the cutoff beliefs:

$$\begin{cases} \phi(\underline{\mu}_j) - \phi(\bar{\mu}_j) = \frac{1}{2\sigma^2 c} \\ \psi(\underline{\mu}_j) - \psi(\bar{\mu}_j) = \frac{p-1}{2\sigma^2 c} \end{cases}, \tag{2}$$

where  $\phi(x) = 2 \ln \frac{1-x}{x} + \frac{1}{x} - \frac{1}{1-x}$  and  $\psi(x) = \ln \frac{1-x}{x} + \frac{1-2x}{1-x}$ .

#### 3.2 The Firm Does Not Advertise

If the firm does not advertise, the consumer faces a two-dimensional search problem. At any given time, the consumer can search for information about either attribute. Figure 2 illustrates a sample path of the signals and belief evolution when the first attribute is good, the second one is bad, and the firm does not advertise. Initially, the consumer's belief about each attribute is 1/2. She begins by searching for information about attribute one, continuously receiving signals about it. Although these signals are predominantly positive, the consumer's belief about the first attribute gradually declines because the signal's rate of increase is slower than her belief. As attribute two is not initially searched, no new signals are received for it, and consequently, the consumer's belief regarding this attribute remains unchanged. After a period of time, the consumer shifts her focus to attribute two. Her belief about this attribute first decreases and then increases, while her belief about attribute one stays the same. On receiving positive signals about attribute two, she returns to investigating attribute one. During this phase, the signal for attribute one increases rapidly, causing her belief to rise towards 1. Once the consumer is relatively certain that the first attribute is good, she resumes her search for information about attribute two. She eventually stops searching and decides not to purchase the product after receiving sufficient negative signals, leading her to strongly believe that attribute two is bad.

At any given time, the consumer chooses among four actions: searching for attribute one, searching for attribute two, purchasing the product, or quitting without purchasing. The consumer's search strategy, denoted as  $\alpha$ , maps the observed history (the signal realization) up to time t to one

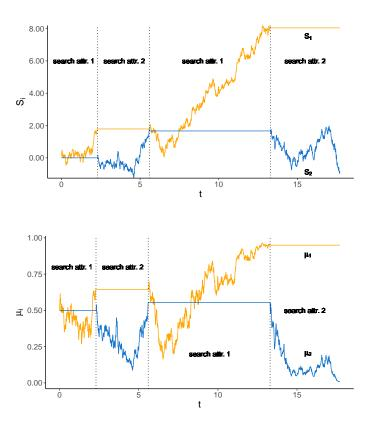


Figure 2: Sample Paths of the Signals and Beliefs When the Firm Does not Advertise for  $U_1 = 1, U_2 = 0, \mu_1(0) = 0.5, \mu_2(0) = 0.5$ , and  $\sigma = 1$ .

of these four actions, for all t. We define the stopping time  $\tau$  as the first instance when the consumer makes a purchasing decision (either purchasing or quitting). The entire process ends at the stopping time. The consumer's expected payoff for a given initial belief  $(\mu_1, \mu_2)$  and search strategy  $\alpha$  is  $J(\mu_1, \mu_2, \alpha) := \mathbb{E} \{ \max [\mu_1(\tau) + \mu_2(\tau) - p, 0] - \tau c | (\mu_1(0), \mu_2(0)) = (\mu_1, \mu_2) \}$ . The value function of the consumer's problem is given by:

$$V(\mu_1, \mu_2) := \sup_{\alpha} J(\mu_1, \mu_2, \alpha)$$

Since the search strategy should not depend on future information, the decision at time t must be based only on the information observed up to t. It is well established that the current belief  $(\mu_1(t), \mu_2(t))$  is a sufficient statistic for the information available up to time t in this binary-valued setting. Therefore, the search strategy will depend solely on  $(\mu_1(t), \mu_2(t))$ . If a search strategy  $\alpha^*$ achieves  $V(\mu_1, \mu_2)$  for any given belief,  $V(\mu_1, \mu_2) = J(\mu_1, \mu_2, \alpha^*)$ , it will be deemed the optimal search strategy. When the consumer searches for information about attribute one, the value function satisfies (ignoring the time index t for simplicity)  $V(\mu_1, \mu_2) = -cdt + \mathbb{E}[V(\mu_1 + d\mu_1, \mu_2)]$ . By Taylor's expansion and Ito's lemma, we get:

$$\frac{\mu_1^2 (1-\mu_1)^2}{2\sigma^2} V_{\mu_1\mu_1}(\mu_1,\mu_2) - c = 0$$
(3)

Similarly, when the consumer searches for information about attribute two, we have:

$$\frac{\mu_2^2 (1-\mu_2)^2}{2\sigma^2} V_{\mu_2\mu_2}(\mu_1,\mu_2) - c = 0$$
(4)

The Hamilton-Jacobi-Bellman (HJB) equation of the entire problem is:

$$\max\left\{\max_{i=1,2}\left[\frac{\mu_i^2(1-\mu_i)^2}{2\sigma^2}V_{\mu_i\mu_i}(\mu_1,\mu_2)-c\right],\max\left[\mu_1+\mu_2-p,0\right]-V(\mu_1,\mu_2)\right\}=0\qquad(\star)$$

We will show that the value function is a viscosity solution of the HJB equation. We will then prove that the viscosity solution is unique. Therefore, if we can find a viscosity solution, it must be the value function. To achieve this, we will construct a search strategy, which we will use to characterize the search region and the expected payoff. Finally, we will verify that the conjectured strategy generates a viscosity solution of the HJB equation, thereby implying that the conjectured search strategy is optimal. Due to symmetry, it is sufficient to consider only the case where  $\mu_1 \ge \mu_2$ . Analytically, we can fully characterize the optimal search strategy when the search cost is low. We do not believe that focusing on the low search cost case imposes a significant limitation, as our primary interest lies in examining the firm's optimal advertising strategy. When the search cost or the price is high, the consumer's search activity diminishes without advertising. In such cases, the firm faces a sub-problem of the problem in the full model because not advertising is no longer meaningful and the firm is choosing between advertising either attribute (except for the trivial case where the prior belief is so high that the consumer immediately purchases the product).

**Proposition 1.** Suppose the firm does not advertise and the search cost is low,  $c \leq \frac{1}{2\sigma^2[\phi(1/2)-\phi(\frac{2}{3}p-\frac{1}{6})]}$ . Conditional on searching, it is optimal for the consumer to search for information about attribute two if  $\mu_1 > \mu_2$  and to search for information about attribute one if  $\mu_1 < \mu_2$ .

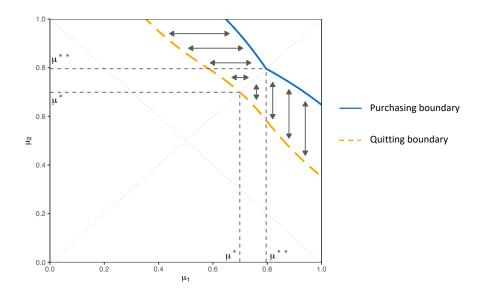


Figure 3: Optimal Search Strategy

Figure 3 illustrates the optimal search strategy if the firm does not advertise. The dashed orange line represents the quitting boundary, while the solid blue line depicts the purchasing boundary. The arrow indicates which attribute the consumer searches for information about, given her current belief. When the overall beliefs of the attributes are sufficiently low, the likelihood of receiving enough positive signals to warrant a purchase is too low. In this case, the consumer stops searching and quits to save on search costs. Conversely, when the overall beliefs of the attributes are high enough, purchasing the product results in a sufficiently high expected payoff, prompting the consumer to make the purchase. In other cases, the consumer searches for more information to make a better-informed decision.

Denote the point where the quitting boundary intersects the main diagonal as  $(\mu^*, \mu^*)$ , and the point where the purchasing boundary intersects the main diagonal as  $(\mu^{**}, \mu^{**})$ . The quitting boundary for  $\mu_1 \ge \mu_2$  is represented by  $\underline{\mu}(\cdot)$ , with a domain of  $[\mu^*, 1]$  (the other half of the quitting boundary can be determined by symmetry). The purchasing boundary for  $\mu_1 \ge \mu_2$  is represented by  $\overline{\mu}(\cdot)$ , with a domain of  $[\mu^{**}, 1]$  (the other half of the purchasing boundary can also be determined by symmetry).

Intuitively, conditional on searching, the consumer prefers to search for the attribute with a

higher rate of learning, since learning costs are identical. From equation (1), it is evident that the more uncertain the belief is, the faster the consumer learns about an attribute. Consequently, she always focuses on learning about the attribute with a belief closer to 1/2. The optimal search strategy implies that the consumer only searches for one attribute if she holds a strong prior belief on one of the attributes, and may search for both attributes otherwise. It also suggests that it may be optimal for the consumer to revisit a previously searched attribute after searching for the other attribute. Gardete and Hunter (2024) provide empirical evidence that consumers are deliberate in choosing which attribute to search for rather than randomly sampling, that consumers often acquire partial instead of complete information, and that revisiting behavior occurs during the search process.

The following proposition characterizes the slope of the purchasing/quitting boundary and the shape of the search region.

**Proposition 2.** For  $\mu \in (\mu^*, \mu^{**}]$ , we have:

$$\underline{\mu}'(\mu) = \frac{\phi(\underline{\mu}(\mu)) - \phi(\mu)}{\phi'(\underline{\mu}(\mu))[\mu - \underline{\mu}(\mu)]} \tag{D1}$$

For  $\mu \in [\mu^{**}, 1]$ , we have:

$$\bar{\mu}'(\mu) = \frac{\phi(\underline{\mu}(\mu)) - \phi(\bar{\mu}(\mu))}{\phi'(\bar{\mu}(\mu))[\bar{\mu}(\mu) - \underline{\mu}(\mu)]}$$
(D<sub>2</sub>)

$$\underline{\mu}'(\mu) = \frac{\phi(\underline{\mu}(\mu)) - \phi(\bar{\mu}(\mu))}{\phi'(\underline{\mu}(\mu))[\bar{\mu}(\mu) - \underline{\mu}(\mu)]} \tag{\underline{D}_2}$$

Both  $\underline{\mu}(\mu)$  and  $\overline{\mu}(\mu)$  strictly decrease in  $\mu$ , whereas the width of the search region,  $\overline{\mu}(\mu) - \underline{\mu}(\mu)$ , strictly increases in  $\mu$ . In addition, if  $\underline{\mu}(\mu) \ge 1/2$ , then the slope of the quitting boundary is less than -1, and the slope of the purchasing boundary is greater than -1.

We find that the optimal search region exhibits a butterfly shape - the consumer searches for information in a wider region when she is more confident that the more favorable attribute is good. The underlying intuition is as follows: the product's expected value is higher when the consumer is more certain about one attribute being good, prompting her to seek information about the other attribute, even if it is associated with greater uncertainty. This is because the speed of learning is higher for a more uncertain attribute, enhancing the search's benefits while the cost of searching remains unchanged. Consequently, the consumer is motivated to engage in more extensive search activities. Furthermore, if the consumer likes an attribute more, she is more inclined to purchase the product even if she has a higher uncertainty about the other attribute. She will also be less likely to stop searching and quit. As a result, the search region shifts downwards as the belief about one attribute increases.

The slope of the search region, representing the marginal rate of substitution between the values of the first and second attributes, is also interesting. It sheds light on the learning process's crossattribute dependence. If the slope is -1, then the two attributes are perfect substitutes. One may expect this to be the case in general because the product's value is the sum of the values of two attributes, each with independent values. However, both the slope of the quitting boundary and the slope of the purchasing boundary are not -1 in general due to the asymmetry in learning. If the quitting boundary is above 1/2, the slope of the quitting boundary is less than -1. In such cases, a one-unit increase in the belief about attribute one can compensate for more than a one-unit decrease in the belief about attribute two near the quitting boundary. The consumer will continue her search for attribute two rather than quitting, even if  $\mu_2$  declines by slightly more than one unit. This is because the consumer has more uncertainty, and hence a higher rate of learning, about attribute two. So, the benefit of search increases while the search cost remains the same. Similarly, near the purchasing boundary, a one-unit increase in the belief about attribute one compensates for less than a one-unit decrease in the belief about attribute two. This encourages the consumer to keep searching for information about attribute two rather than making an immediate purchase, even if  $\mu_2$  decreases by slightly less than a unit.

## 4 Firm's Advertising Strategy

After characterizing the consumer search strategy for a given advertising strategy, we now study the firm's optimal advertising strategy.

#### 4.1 Advertising One Attribute

We first consider the purchasing probability if the firm advertises one attribute. We know from the last section that the consumer will quit if she knows that one attribute is bad. Therefore, the consumer's purchase probability is the multiplication of two terms: the likelihood that the advertised attribute is good and the conditional purchasing probability given that the advertised attribute is good.

We first look at the case where the firm advertises attribute one. In this case, the consumer will know that the first attribute is bad with probability  $1 - \mu_1$ , and will quit after receiving such information. With the complementary probability  $\mu_1$ , the consumer will learn that attribute one is good, and depending on her belief about attribute two, may purchase the product directly, search for more information about the second attribute, or quit. The following proposition characterizes the overall purchasing probability if the firm advertises attribute one.

**Proposition 3.** Suppose the firm advertises attribute one. The probability that the consumer purchases the product is:

$$P_{1}(\mu_{1},\mu_{2}) := \mathbb{P}[purchasing|firm \ advertises \ attribute \ one, \ prior \ belief(\mu_{1},\mu_{2})]$$

$$= \begin{cases} \mu_{1}, & \text{if } \mu_{2} \ge \bar{\mu}(1) \\ \mu_{1} \cdot \frac{\mu_{2} - \underline{\mu}(1)}{\bar{\mu}(1) - \underline{\mu}(1)}, & \text{if } \mu_{2} \in [\underline{\mu}(1), \bar{\mu}(1)] \\ 0, & \text{if } \mu_{2} \le \underline{\mu}(1) \end{cases}$$

The case of advertising attribute two is symmetric to the case of advertising attribute one. One can obtain a similar result about the consumer's purchasing likelihood given the advertising strategy.

**Corollary 1.** Suppose the firm advertises attribute two. The probability that the consumer purchases the product is:

 $P_2(\mu_1, \mu_2) := \mathbb{P}[purchasing|firm advertises attribute two, prior belief (\mu_1, \mu_2)]$ 

$$= \begin{cases} \mu_2, & \text{if } \mu_1 \ge \bar{\mu}(1) \\ \mu_2 \cdot \frac{\mu_1 - \underline{\mu}(1)}{\bar{\mu}(1) - \underline{\mu}(1)}, & \text{if } \mu_1 \in [\underline{\mu}(1), \bar{\mu}(1)] \\ 0, & \text{if } \mu_1 \le \underline{\mu}(1) \end{cases}$$

#### 4.2 Not Advertising

The consumer may search for information about either attribute if the firm does not advertise. If the consumer is highly confident about one of the attributes, she will not seek further information about it but will focus on learning about the other attribute. A decision to purchase is made once enough positive information is acquired to reach the purchasing boundary. Conversely, if sufficient negative information leads her belief to the quitting boundary, she will decide not to make a purchase. For instance, a consumer considering a Tesla might skip researching its design because she has seen the body styling of her friend's Tesla, choosing instead to investigate other aspects of the vehicle.

In cases where the consumer has moderate beliefs about both attributes, she must gather information on both attributes before purchasing the product.<sup>5</sup> Moreover, she will be equally certain about the value of each attribute upon deciding to buy. For example, a consumer considering a pre-order from Faraday Future, a new manufacturer, likely faces significant uncertainty about all aspects and might investigate every attribute. Given the consumer's optimal search strategy, we can calculate the purchasing likelihood if the firm advertises neither attribute.

**Proposition 4.** Suppose the firm does not advertise. If  $\mu_1 \ge \mu_2$ , the probability that the consumer purchases the product is:

<sup>&</sup>lt;sup>5</sup> The consumer may have searched for only one attribute if she decides not to purchase the product after receiving enough negative information about that attribute.

 $P(\mu_1, \mu_2) := \mathbb{P}[purchasing|firm \ does \ not \ advertise, \ prior \ belief(\mu_1, \mu_2)]$ 

$$= \begin{cases} 1, & \text{if } \mu_1 \in [\mu^{**}, 1] \text{ and } \mu_2 \in [\bar{\mu}(\mu_1), \mu_1] \\ \\ \frac{\mu_2 - \mu(\mu_1)}{\bar{\mu}(\mu_1) - \underline{\mu}(\mu_1)}, & \text{if } \mu_1 \in [\mu^{**}, 1] \text{ and } \mu_2 \in [\underline{\mu}(\mu_1), \bar{\mu}(\mu_1)] \\ \\ h(\mu_1, \mu_2) \tilde{P}(\mu_1), & \text{if } \mu_1 \in [\mu^*, \mu^{**}] \text{ and } \mu_2 \in [\underline{\mu}(\mu_1), \mu_1] \\ \\ 0, & \text{if } \mu_1 \leq \mu^* \text{ or } \mu_2 \leq \bar{\mu}(\mu_1) \end{cases}$$

, where  $h(\mu_1, \mu_2) = \frac{\mu_2 - \underline{\mu}(\mu_1)}{\mu_1 - \underline{\mu}(\mu_1)}$  and  $\tilde{P}(\mu) = e^{-\int_{\mu}^{\mu^{**}} \frac{2}{x - \underline{\mu}(x)} dx}$ . By symmetry,  $P(\mu_1, \mu_2) = P(\mu_2, \mu_1)$  if  $\mu_1 < \mu_2$ .

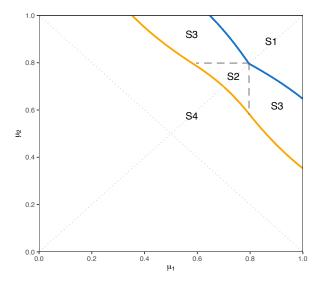


Figure 4: Four Regions for Purchase

Figure 4 delineates four regions that outline the consumer's path to purchase based on her initial beliefs. Different purchasing paths lead to different forms of purchasing probability. In region S1, the consumer purchases immediately, while in region S4, she quits without searching. Beliefs that fall within the intermediate regions,  $S_2$  and  $S_3$ , indicate a high value of information, prompting further search before a decision is made.

Specifically, in region S3, the consumer strongly believes that the first attribute is good and focuses her search on the second, more uncertain attribute. Sufficient positive information about the second attribute leads to a purchase, while enough negative information results in quitting. Due to the low information value about the first attribute, the consumer never switches her focus back to it regardless of the outcomes of her search regarding the second attribute. In this scenario, the second attribute is pivotal in determining the consumer's purchasing decision.

In region S2, the consumer is quite uncertain about the values of both attributes. She will initially focus her search on attribute two, given her greater uncertainty about it compared to attribute one. However, she is not confident about the value of attribute one either. Consequently, if she receives sufficient positive signals about attribute two, she will then shift her focus to searching for information about attribute one. If subsequent positive signals about attribute one are received, she may toggle her search focus back to attribute two, and this pattern of switching and revisiting may continue until she gains enough confidence in both attributes to make a purchasing decision. Conversely, if she encounters sufficient negative information about either attribute, she will discontinue her search and opt not to purchase the product.

#### 4.3 Optimal Advertising Strategy

When choosing the advertising strategy, the firm faces two trade-offs. The first trade-off is whether or not to advertise. The firm benefits from a higher likelihood of purchase if the advertised attribute turns out to be good and moves up the consumer's overall evaluation of the product. However, the consumer will quit if the advertised attribute is bad. In such cases, the firm suffers from no chance of selling the product. So, it is not obvious whether the firm should advertise.

The second trade-off is whether to advertise the better attribute (the attribute with a higher prior belief) or the worse attribute (the attribute with a lower prior belief). Because the consumer will not be interested in the product if the advertised attribute is bad, the firm has a higher chance of keeping the consumer interested by advertising the better attribute. The downside is that, conditional on the advertised attribute being good, the consumer's overall evaluation of the product is lower if the firm advertises the better attribute than if the firm advertises the worse attribute. The conditional purchasing probability is lower if the firm advertises the better attribute. It is also not obvious whether the firm should advertise the better or the worse attribute.

It turns out that any of the options, advertising the better attribute, advertising the worse

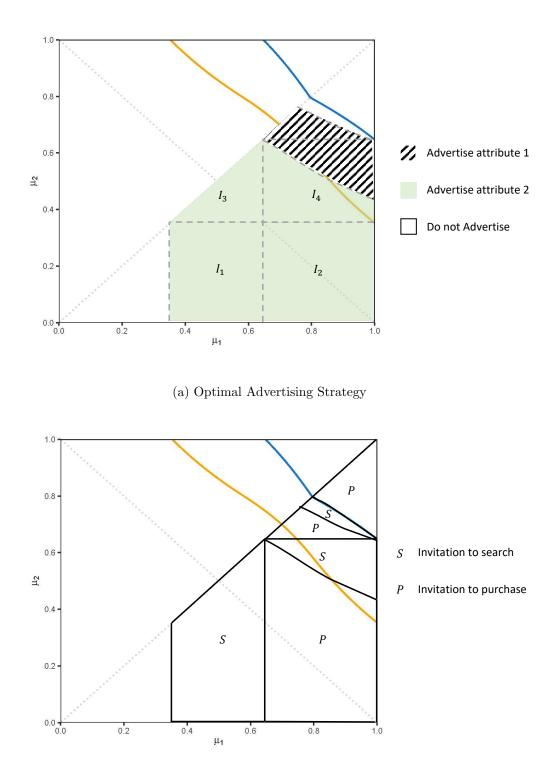
attribute, and not advertising, may be optimal. By symmetry, we only need to consider the firm's advertising strategy when  $\mu_1 \ge \mu_2$ . The following proposition summarizes the main result of this paper.

**Proposition 5.** Suppose  $\mu_1 \ge \mu_2$ . There exists  $\tilde{\mu}(\mu_1)$  and  $\hat{\mu}(\mu_1)$  such that  $\underline{\mu}(1) < \tilde{\mu}(\mu_1) \le \hat{\mu}(\mu_1) < \bar{\mu}(\mu_1)$  and  $\tilde{\mu}(\mu_1)$  decreases in  $\mu_1$ . The firm does not advertise if  $\mu_1 \le \underline{\mu}(1)$  or  $\mu_2 \ge \hat{\mu}(\mu_1)$ , advertises attribute two if  $\mu_1 \in (\underline{\mu}(1), \bar{\mu}(1)]$ , or  $\mu_1 > \bar{\mu}(1)$  and  $\mu_2 \le \tilde{\mu}(\mu_1)$ , advertises attribute one if  $\mu_1 > \bar{\mu}(1)$  and  $\mu_2 \in (\tilde{\mu}(\mu_1), \hat{\mu}(\mu_1))$ .

Advertising serves as an invitation to search if  $\mu_1 \in (\underline{\mu}(1), \overline{\mu}(1)]$  or if  $\mu_1 > \overline{\mu}(1)$  and  $\mu_2 \in (\tilde{\mu}(\mu_1), \overline{\mu}(\mu_1))$ , and serves as an invitation to purchase if  $\mu_1 > \overline{\mu}(1)$  and  $\mu_2 < \tilde{\mu}(\mu_1)$  or if  $\mu_1 > \overline{\mu}(1)$ and  $\mu_2 \in (\overline{\mu}(1), \widehat{\mu}(\mu_1))$ . No advertising serves as an invitation to search if  $\mu_1 > \overline{\mu}(1)$  and  $\mu_2 \in (\widehat{\mu}(\mu_1), \overline{\mu}(\mu_1))$ , and serves as an invitation to purchase if  $\mu_1 > \overline{\mu}(1)$  and  $\mu_2 > \overline{\mu}(\mu_1)$ .

Figure 5a illustrates the optimal advertising strategy. The firm advertises attribute one in the diagonal striped black region, attribute two in the solid green region, and does not advertise in the blank region. In other words, the firm will not advertise if the consumer's prior beliefs about both attributes are extreme and will advertise if the consumer's prior belief is milder. In the latter case, the firm will advertise the better attribute if the consumer is optimistic enough about the worse attribute, and will advertise the worse attribute if the consumer is less optimistic about it.

Figure 5b presents the role of advertising. When the prior belief about attribute one is moderate, the firm advertises the other attribute to invite the consumer to search for more information about attribute one. When the prior belief about attribute one is high, the role of advertising is *nonmonotonic* in the prior belief about attribute two. When  $\mu_2$  is low, the firm advertises attribute two to invite the consumer to directly purchase the product. When  $\mu_2$  is higher, the firm advertises attribute one to invite the consumer to search for more information. When  $\mu_2$  is even higher, the firm advertises attribute one to invite the consumer to directly purchase the product. We will discuss the mechanism in detail in the following paragraphs. Roughly speaking, the non-monotonicity is driven by different incentives of the firm in different belief regions. When the consumer to consider the product after seeing the ad. In contrast, when the consumer has a less extreme belief about



(b) Consumer Behavior Induced by the Advertising Strategy

Figure 5: Optimal Advertising Strategy and the Induced Consumer Behavior for  $\mu_1 \ge \mu_2$ 

that attribute, the firm's binding incentive is to avoid or reduce the amount of wasted beliefs upon conversion.<sup>6</sup>

We will now discuss the mechanism and intuition of the optimal advertising strategy. If the consumer's prior beliefs about both attributes are too low, the product will not be attractive to the consumer even if she knows that one attribute is good. The consumer will neither search for information nor purchase the product even if the firm advertises. So, the firm does not advertise. If the consumer has high enough prior beliefs about both attributes, she will purchase the product without additional information. The firm also has no incentive to advertise. Even if the consumer's belief is within the search region, she will purchase the product after receiving a little positive information as long as her belief is close to the purchasing boundary. The purchasing probability is close to 1. In contrast, if the firm advertises, the consumer will quit for sure if she finds out that one attribute is bad. So, the purchasing probability is lower. The firm is better off by not advertising, which serves as an invitation to search. The intuition is the following. If the consumer finds out that one attribute is good from advertising, her belief about the product value will be higher than what is needed for her to purchase the product immediately. Such excessive belief is wasteful from the firm's standpoint. If the firm does not advertise, the consumer will be just indifferent between searching for more information and purchasing the product after receiving a little positive information. The firm does not waste any belief, and the consumer will be more likely to purchase the product. Therefore, the firm does not advertise in the blank region.

Now let's consider the solid green region and the diagonal striped black region. We divide the solid green region into four sub-regions. If the belief lies in region  $I_1$  or  $I_2$ , the consumer is very pessimistic about the second attribute. Even if she knows for sure that the first attribute is good, she needs to receive a lot of positive signals about attribute two to purchase the product. The search cost outweighs the benefit of the search. So, she will not search for information. The only way of convincing the consumer to consider the product is to advertise attribute two. With a high probability, the consumer will find out that attribute two is bad and quit. However, her overall valuation of the product increases by a lot if she finds out that attribute two is good. In that case, if

<sup>&</sup>lt;sup>6</sup> "Wasted belief" means that the consumer's belief about the product value is higher than what is needed for the consumer to buy the product immediately. Such excessive belief is wasteful from the firm's standpoint.

the consumer's belief about attribute one is high (region II), she will purchase the product directly. Even if the consumer's belief about attribute one is low (region I), she needs fewer positive signals to purchase the product by searching for attribute one rather than attribute two. The benefit of search outweighs the search cost. So, the consumer will search for information about attribute one and purchase the product with a positive probability. Therefore, the firm advertises attribute two in both regions.

If the belief lies in region  $I_3$ , the consumer will never purchase the product without advertising but may purchase the product if the firm advertises either attribute. So, the firm advertises. Advertising either attribute invites the consumer to search for additional information. On one hand, the consumer is more optimistic about attribute one and will be more likely to search for information if the firm advertises attribute one rather than two. On the other hand, she needs more positive signals to purchase the product if the firm advertises attribute one. So, the conversion rate conditional on searching is lower. Because it is costless for the consumer to receive ads but costly for her to search for information, the firm can extract more surplus from the consumer by reducing the expected search time. Therefore, the firm prefers to have a lower search probability but a higher purchasing probability conditional on searching by advertising attribute two.

Lastly, we consider the case where the belief lies in region  $I_4$  or the diagonal striped black region. If the consumer has a sufficiently high belief about attribute two, she will purchase the product immediately if she knows for sure that either attribute is good. One can see that the firm always prefers advertising attribute one to advertising attribute two because of the higher purchasing probability. In this case, advertising invites direct purchase. If the consumer's belief about attribute two is lower, the decision between advertising attribute one or two becomes more complex. If the firm advertises attribute one and the consumer finds out it is good, the consumer will always search for information about attribute two before making a decision. In contrast, the consumer will be very positive about the product value if the firm advertises attribute two and the consumer knows that attribute two is good. In that case, she will purchase the product immediately. So, some beliefs are "wasted" - the consumer will purchase the product immediately even if her belief is lower. The more optimistic she is about the first attribute, the more beliefs are wasted. So, the firm will be more likely to advertise attribute one, which invites further search, rather than advertising attribute two, which invites direct purchase.

#### **Advertising Costs**

In the previous discussion, we did not consider the advertising costs to focus on the role of advertising content. The zero advertising cost assumption has been made in other papers on informative advertising, such as in Mayzlin and Shin (2011). In reality, the firm needs to incur a cost to advertise. Our framework can incorporate this cost, but the analysis will be more tedious. So, we abstract away the advertising costs in the previous analysis. We now briefly discuss what happens if we take into account the advertising costs. Suppose the firm needs to incur a cost  $c_A$  to advertise attribute i. The comparison between advertising attributes one and two will not change because both require an extra cost,  $c_A$ . However, whether the firm prefers to advertise or not may change. If the prior belief of the consumer without advertising is close to the purchasing boundary, then the firm will not advertise. Even without advertising, the consumer will purchase the product with a high probability. By not advertising, the firm saves advertising costs. The firm will also not advertise if the belief about one of the attributes is too low. Even if the firm can raise the purchasing probability above zero by advertising, the purchasing likelihood is very low. The profit will be negative because of the advertising costs. So, the firm will not advertise, and the consumer will neither search nor purchase. For all other beliefs, the firm's advertising strategy is the same as the case without advertising costs.

## 5 Conclusion

Choosing the optimal advertising content is an important managerial decision faced by all firms. This paper studies the firm's optimal choice of advertising content and the role of advertising for a two-attribute product. If the firm advertises one attribute, the consumer faces a one-dimensional search problem because she is uncertain about only the other attribute. If the firm does not advertise, the consumer faces a two-dimensional search problem because she is uncertain about both attributes. In that case, the consumer only searches for one attribute if she holds a strong prior belief about one of the attributes, and may search for both attributes otherwise.

Given the consumer's search strategy under different advertising strategies, we characterize the optimal advertising strategy. The firm does not advertise if the consumer's prior beliefs about both attributes are extreme. No advertising serves as an invitation to search when the belief is high and as an invitation to purchase when the belief is very high. Otherwise, the firm advertises the better attribute if the consumer is optimistic enough about the worse attribute, and advertises the worse attribute if the consumer is less optimistic about it. When the prior belief about the better attribute is moderate, the firm advertises the other attribute to invite the consumer to search. When the prior belief about the better attribute is high, the role of advertising is *non-monotonic* in the prior belief about attribute two. When the belief about the worse attribute is low, the firm advertises that attribute to invite the consumer to directly purchase the product. When the belief about the worse attribute is higher, the firm advertises the other attribute to invite the consumer to search. When the belief about the worse attribute is even higher, the firm advertises the other attribute to invite the consumer to directly purchase the product. The non-monotonicity is driven by different incentives of the firm in different belief regions. When the consumer is very pessimistic about an attribute, the firm's binding incentive is to convince the consumer to consider the product after seeing the ad. In contrast, when the consumer has a less extreme belief about that attribute, the firm's binding incentive is to avoid or reduce the amount of wasted beliefs upon conversion.

There are some limitations to this paper. We consider a monopoly in this paper. Introducing competition can lead to interesting findings. It will also be interesting to extend the number of attributes beyond two and see whether the consumer still searches for the attribute with the highest uncertainty due to the fastest learning speed. Lastly, we consider an exogenous price throughout the paper to focus on the role of information. Future research can study the optimal pricing of the product given the consumer's optimal search strategy.

## Appendix

Proof of Proposition 1. By symmetry, we only need to prove the case of  $\mu_1 \ge \mu_2$ . We first show that the viscosity solution of the HJB equation (\*) exists and is unique. Since the value function is a viscosity solution of (\*), the viscosity solution of (\*) must be the value function by uniqueness. We then conjecture an optimal search strategy and characterize its properties. Lastly, we verify that the conjectured strategy indeed generates a viscosity solution to (\*). So, the conjectured strategy is optimal.

#### **Lemma 1.** The viscosity solution of the HJB equation $(\star)$ exists and is unique.

*Proof.* Since the consumer can guarantee a payoff of zero by quitting immediately and cannot achieve a payoff higher than  $\sup\{\mu_1 + \mu_2 - p\} = 1 + 1 - p \leq 2$ , the value function is bounded and thus exists. This implies the existence of the viscosity solution because the value function is a viscosity solution to ( $\star$ ).

The proof of the uniqueness uses a modification of a comparison principle in Crandall et al. (1992). Given that it very much resembles the proof of Lemma 1 in Ke and Villas-Boas (2019), we refer the reader to their proof.  $\Box$ 

#### **Conjecture:**

Conditional on searching, it is optimal for the consumer to search for information about attribute two (one) if  $\mu_1 \ge \mu_2$  ( $\mu_1 < \mu_2$ ).

Given this conjecture, we now characterize the search region (illustrated in Figure 3).

The PDE when the consumer searches attribute two, equation (4), has the following general solution ( $B_1$  and  $B_2$  are unknown functions to be determined):

$$V(\mu_1, \mu_2) = 2\sigma^2 c(1 - 2\mu_2) \ln \frac{1 - \mu_2}{\mu_2} + B_1(\mu_1)\mu_2 + B_2(\mu_1), \mu_1 \in [\mu^*, 1]$$

We also have  $V(\mu_1, \mu_2) = 0$  at the quitting boundary  $\mu_2 = \underline{\mu}(\mu_1)$ . For the value function in the search region, value matching and smooth pasting (wrt  $\mu_2$ ) at the quitting boundary  $(\mu_1, \mu(\mu_1))$ 

imply:7

$$\frac{V(\mu_1,\mu_2)}{2\sigma^2 c} = (1-2\mu_2)\ln\frac{1-\mu_2}{\mu_2} + \phi(\underline{\mu}(\mu_1))\mu_2 - \psi(\underline{\mu}(\mu_1))$$
(5)

, where  $\phi(x) = 2 \ln \frac{1-x}{x} + \frac{1}{x} - \frac{1}{1-x}$  and  $\psi(x) = \ln \frac{1-x}{x} + \frac{1-2x}{1-x}$ .

By symmetry, for  $\mu_1 < \mu_2$ , the value function in the search region satisfies:

$$\frac{V(\mu_1,\mu_2)}{2\sigma^2 c} = (1-2\mu_1)\ln\frac{1-\mu_1}{\mu_1} + \phi(\underline{\mu}(\mu_2))\mu_1 - \psi(\underline{\mu}(\mu_2))$$
(6)

Equation (5) characterizes the value function for beliefs  $\mu_1 \ge \mu_2$ . Equation (6) characterizes the value function for beliefs  $\mu_1 < \mu_2$ . The two regions are separated by the main diagonal  $\{(\mu_1, \mu_2) : \mu_1 = \mu_2\}$ . Continuity of  $V_{\mu_1}(\mu_1, \mu_2)$  at this boundary implies that:

$$\underline{\mu}'(\mu) = \frac{\phi(\underline{\mu}(\mu)) - \phi(\mu)}{\phi'(\underline{\mu}(\mu))[\mu - \underline{\mu}(\mu)]}, \text{ for } \mu \in (\mu^*, \mu^{**}]$$

$$(D_1)$$

For  $\mu_1 \in [\mu^{**}, 1]$ ,  $V(\mu_1, \mu_2) = \mu_1 + \mu_2 - p$  at the purchasing boundary  $\mu_2 = \bar{\mu}(\mu_1)$ . Value matching and smooth pasting (w.r.t.  $\mu_2$ ) at the purchasing boundary  $(\mu_1, \underline{\mu}(\mu_1))$  imply (in the search region):

$$\frac{V(\mu_1,\mu_2)}{2\sigma^2 c} = (1-2\mu_2)\ln\frac{1-\mu_2}{\mu_2} + \phi(\bar{\mu}(\mu_1))\mu_2 - \psi(\bar{\mu}(\mu_1)) + \frac{\mu_1-\mu_2-p}{2\sigma^2 c}$$
(7)

Equation (5) and (7) use the quitting boundary and the purchasing boundary to pin down the value function, respectively. The resulting expression should be equivalent in the common domain  $\mu_1 \in [\mu^{**}, 1]$ . By equalizing V and  $V_{\mu_2}$  of equation (5) and (7), we obtain the following system of equations:

$$\begin{cases} \phi(\underline{\mu}(\mu)) - \phi(\bar{\mu}(\mu)) = \frac{1}{2\sigma^2 c} \\ \psi(\underline{\mu}(\mu)) - \psi(\bar{\mu}(\mu)) = \frac{p - \mu}{2\sigma^2 c} \end{cases}, \text{ for } \mu \in [\mu^{**}, 1] \end{cases}$$

$$\tag{8}$$

<sup>&</sup>lt;sup>7</sup> For technical details, please refer to Dixit (1993).

For each belief,  $\mu$ , the system of equations above consists of two unknowns  $(\bar{\mu}(\mu) \text{ and } \underline{\mu}(\mu))$  and two equations. They uniquely determine the function for the purchasing boundary  $\bar{\mu}(\mu)$  and the function for the quitting boundary  $\underline{\mu}(\mu)$ , for  $\mu \in [\mu^{**}, 1]$ , given a cutoff belief  $\mu^{**}$ .

Instead of determining  $\bar{\mu}(\mu)$  and  $\underline{\mu}(\mu)$  by a system of equations (8), we can also implicitly determine  $\bar{\mu}(\mu)$  and  $\underline{\mu}(\mu)$  in two separate equations. Representing  $\bar{\mu}(\mu)$  by  $\underline{\mu}(\mu)$  from the first equation of (8), we have:

$$\bar{\mu}(\mu) = \phi^{-1} \left[ \phi(\underline{\mu}(\mu)) - \frac{1}{2\sigma^2 c} \right]$$

Plugging it into the second equation of (8), we have:

$$\underline{\mu}(\mu) = \psi^{-1} \left\{ \psi \left( \phi^{-1} \left[ \phi(\underline{\mu}(\mu)) - \frac{1}{2\sigma^2 c} \right] \right) + \frac{p - \mu}{2\sigma^2 c} \right\}$$

The equation above implicitly determines  $\underline{\mu}(\mu)$ , for  $\mu \in [\mu^{**}, 1]$ . Similarly, we can implicitly determine  $\overline{\mu}(\mu)$  by the following equation:

$$\bar{\mu}(\mu) = \psi^{-1} \left\{ \psi \left( \phi^{-1} \left[ \phi(\bar{\mu}(\mu)) + \frac{1}{2\sigma^2 c} \right] \right) - \frac{p - \mu}{2\sigma^2 c} \right\}$$

We now solve for the cutoff belief at the intersection of the purchasing boundary and the main diagonal,  $\mu^{**}$ . Since  $(\mu^{**}, \mu^{**})$  is on the purchasing boundary, we have  $\mu^{**} = \bar{\mu}(\mu^{**}), \mu^{**}$  is determined by:

$$\begin{cases} \phi(\underline{\mu}(\mu^{**})) - \phi(\mu^{**}) = \frac{1}{2\sigma^2 c} \\ \psi(\underline{\mu}(\mu^{**})) - \psi(\mu^{**}) = \frac{p - \mu^{**}}{2\sigma^2 c} \end{cases}$$
(9)

The system of equations above consists of two unknowns ( $\mu^{**}$  and  $\underline{\mu}(\mu^{**})$  and two equations. They uniquely determine the cutoff belief  $\mu^{**}$  via the following equations:

$$\phi^{-1}\left[\phi(\mu^{**}) + \frac{1}{2\sigma^2 c}\right] = \psi^{-1}\left[\psi(\mu^{**}) + \frac{p - \mu^{**}}{2\sigma^2 c}\right]$$
(I\*\*)

We have pinned down the cutoff belief  $\mu^{**}$ . Given this cutoff beliefs, we have determined the

purchasing boundary  $(\mu, \bar{\mu}(\mu))$  and the quitting boundary  $(\mu, \mu(\mu))$ , for  $\mu \in [\mu^{**}, 1]$ .

Equation  $(D_1)$  and the initial condition  $(I^{**})$  implicitly determine the function for the quitting boundary  $\underline{\mu}(\mu)$ , for  $\mu \in (\mu^*, \mu^{**}]$ , given a cutoff belief  $\mu^*$ .

We now solve for the cutoff belief at the intersection of the quitting boundary and the main diagonal,  $\mu^*$ . Since  $(\mu^*, \mu^*)$  is on the quitting boundary, we have  $\mu^* = \underline{\mu}(\mu^*)$ . This initial condition determines  $\mu^*$ .

In sum, we have pinned down the cutoff belief  $\mu^*$  and the quitting boundary  $(\mu, \underline{\mu}(\mu))$ , for  $\mu \in [\mu^*, \mu^{**}]$ .

We have fully characterized the purchasing boundary  $(\mu, \bar{\mu}(\mu))$  and the quitting boundary  $(\mu, \underline{\mu}(\mu))$ , for  $\mu_1 \ge \mu_2$ . The other case in which  $\mu_1 < \mu_2$  is readily determined by symmetry.

#### Verification:

To verify that the conjectured strategy indeed generates a viscosity solution to the HJB equation  $(\star)$ :

$$\max\left\{\max_{i=1,2}\left[\frac{\mu_i^2(1-\mu_i)^2}{2\sigma^2}V_{\mu_i\mu_i}(\mu_1,\mu_2)-c\right],\max\left[\mu_1+\mu_2-p,0\right]-V(\mu_1,\mu_2)\right\}=0$$

We just need to show that (everything else holds by our construction):

$$\frac{\mu_1^2 (1-\mu_1)^2}{2\sigma^2} V_{\mu_1 \mu_1}(\mu_1,\mu_2) - c \le 0$$
  
$$\Leftrightarrow \ \mu_1^2 (1-\mu_1)^2 V_{\mu_1 \mu_1}(\mu_1,\mu_2) / 2\sigma^2 c \le 1$$
(10)

if  $\mu_1 + \mu_2 > 1$ ,  $\mu_1 \ge \mu_2$ , and  $\underline{\mu}(\mu_1) < \mu_2 < \overline{\mu}(\mu_1)$ .

For  $\mu_1 \in (\mu^*, \mu^{**}]$ , we have

$$V_{\mu_{1}}(\mu_{1},\mu_{2})/2\sigma^{2}c$$

$$=\phi'(\underline{\mu}(\mu_{1}))\underline{\mu}'(\mu_{1})[\mu_{2}-\underline{\mu}(\mu_{1})]$$

$$\stackrel{(D_{1})}{=}\frac{\phi(\underline{\mu}(\mu_{1}))-\phi(\mu_{1})}{\mu_{1}-\underline{\mu}(\mu_{1})}[\mu_{2}-\underline{\mu}(\mu_{1})]$$

$$\Rightarrow V_{\mu_{1}\mu_{1}}(\mu_{1},\mu_{2})/2\sigma^{2}c$$

$$=\phi'(\underline{\mu}(\mu_{1}))\underline{\mu}'(\mu_{1})[\mu_{2}-\underline{\mu}(\mu_{1})]$$

$$\begin{split} \stackrel{(D_1)}{=} & \frac{\phi'(\underline{\mu}(\mu_1))\underline{\mu}'(\mu_1) - \phi'(\mu_1)}{\mu_1 - \underline{\mu}(\mu_1)} [\mu_2 - \underline{\mu}(\mu_1)] + [\phi(\underline{\mu}(\mu_1)) - \phi(\mu_1)] \frac{(\mu_2 - \mu_1)\underline{\mu}'(\mu_1) + \underline{\mu}(\mu_1) - \mu_2}{[\mu_1 - \underline{\mu}(\mu_1)]^2} \\ &= - \frac{\phi'(\mu_1)[\mu_2 - \underline{\mu}(\mu_1)]}{\mu_1 - \underline{\mu}(\mu_1)} + (\mu_2 - \mu_1) \frac{[\phi(\underline{\mu}(\mu_1)) - \phi(\mu_1)]^2}{\phi'(\underline{\mu}(\mu_1))[\mu_1 - \underline{\mu}(\mu_1)]^3} \\ &\Rightarrow \ \mu_1^2 (1 - \mu_1)^2 V_{\mu_1\mu_1}(\mu_1, \mu_2) / 2\sigma^2 c \\ &= \frac{\mu_2 - \underline{\mu}(\mu_1)}{\mu_1 - \underline{\mu}(\mu_1)} + (\mu_1 - \mu_2) \mu_1^2 (1 - \mu_1)^2 \frac{\underline{\mu}(\mu_1)^2 [1 - \underline{\mu}(\mu_1)]^2}{[\mu_1 - \underline{\mu}(\mu_1)]^3} [\phi(\underline{\mu}(\mu_1)) - \phi(\mu_1)]^2 \end{split}$$

So,

$$\mu_{1}^{2}(1-\mu_{1})^{2}V_{\mu_{1}\mu_{1}}(\mu_{1},\mu_{2})/2\sigma^{2}c \leq 1$$

$$\Leftrightarrow \mu_{1}^{2}(1-\mu_{1})^{2}\frac{\underline{\mu}(\mu_{1})^{2}[1-\underline{\mu}(\mu_{1})]^{2}}{[\mu_{1}-\underline{\mu}(\mu_{1})]^{2}}[\phi(\underline{\mu}(\mu_{1}))-\phi(\mu_{1})]^{2} \leq 1$$

$$\Leftrightarrow \mu_{1}(1-\mu_{1})\frac{\underline{\mu}(\mu_{1})^{2}[1-\underline{\mu}(\mu_{1})]}{[\mu_{1}-\underline{\mu}(\mu_{1})]}[\phi(\underline{\mu}(\mu_{1}))-\phi(\mu_{1})] \leq 1$$

$$\Leftrightarrow H(\mu_{1}) := \mu_{1}(1-\mu_{1})[\phi(\underline{\mu}(\mu_{1}))-\phi(\mu_{1})] - \frac{\mu_{1}-\underline{\mu}(\mu_{1})}{\underline{\mu}(\mu_{1})[1-\underline{\mu}(\mu_{1})]} \leq 0$$
(11)

Observe that  $H(\mu^*) = 0$ . Ignoring the subscript 1 for notational ease, we have:

$$\begin{split} H'(\mu) = &(1 - 2\mu)[\phi(\underline{\mu}(\mu)) - \phi(\mu)] + \frac{\mu(1 - \mu)}{\mu - \underline{\mu}(\mu)}[\phi(\underline{\mu}(\mu)) - \phi(\mu)] + \frac{1}{\mu(1 - \mu)} \\ &- \frac{1}{\underline{\mu}(\mu)(1 - \underline{\mu}(\mu))} + \frac{\phi(\underline{\mu}(\mu)) - \phi(\mu)}{\mu - \underline{\mu}(\mu)}[-\mu + 2\mu\underline{\mu}(\mu) - \underline{\mu}(\mu)^2] \\ = &[1 - 3\mu + \underline{\mu}(\mu)][\phi(\underline{\mu}(\mu)) - \phi(\mu)] + \frac{1}{\mu(1 - \mu)} - \frac{1}{\underline{\mu}(\mu)(1 - \underline{\mu}(\mu))} \end{split}$$

Suppose (11) does not hold. There would exist  $\hat{\mu}$  such that  $H(\hat{\mu}) = 0$  and  $H'(\hat{\mu}) > 0$ .

$$(11) \Rightarrow \phi(\underline{\mu}(\widehat{\mu})) - \phi(\widehat{\mu}) = \frac{\widehat{\mu} - \underline{\mu}(\widehat{\mu})}{\widehat{\mu}(1 - \widehat{\mu})\underline{\mu}(\widehat{\mu})[1 - \underline{\mu}(\widehat{\mu})]}$$

Hence, we get an expression for  $\frac{1}{\hat{\mu}(1-\hat{\mu})}$  and  $\frac{1}{\underline{\mu}(\mu)[1-\underline{\mu}(\mu)]}$ . Plugging these expressions into the previous expression for  $H'(\mu)$ , we have:

$$H'(\widehat{\mu}) = -2[\phi(\underline{\mu}(\mu)) - \phi(\mu)][\mu - \underline{\mu}(\mu)] \le 0$$

A contradiction! So, (11) and thus (10) hold,  $\forall \mu_1 \in [\mu^*, \mu^{**}]$ .

For  $\mu_1 \in [\mu^{**}, 1]$ , we have

$$\begin{aligned} V_{\mu_1}(\mu_1,\mu_2)/2\sigma^2 c &= \phi'(\underline{\mu}(\mu_1))\underline{\mu}'(\mu_1)[\mu_2 - \underline{\mu}(\mu_1)] \\ & (\underline{\underline{D}}_2) \\ & \overline{\mu}(\mu_1) - \underline{\mu}(\mu_1) \\ V_{\mu_1\mu_1}(\mu_1,\mu_2)/2\sigma^2 c &= \frac{-\underline{\mu}'(\mu_1)[\overline{\mu}(\mu_1) - \underline{\mu}(\mu_1)] - [\overline{\mu}'(\mu_1) - \underline{\mu}'(\mu_1)][\mu_2 - \underline{\mu}(\mu_1)]}{[\overline{\mu}(\mu_1) - \underline{\mu}(\mu_1)]^2} \\ &= \frac{1}{2\sigma^2 c} \frac{1}{[\overline{\mu}(\mu_1) - \underline{\mu}(\mu_1)]^3} [\frac{\mu_2 - \overline{\mu}(\mu_1)}{\phi'(\underline{\mu}(\mu_1))} - \frac{\mu_2 - \underline{\mu}(\mu_1)}{\phi'(\overline{\mu}(\mu_1))}] \\ &\Rightarrow V_{\mu_1\mu_1}(\mu_1,\mu_2) = \frac{1}{[\overline{\mu}(\mu_1) - \underline{\mu}(\mu_1)]^3} [\frac{\mu_2 - \overline{\mu}(\mu_1)}{\phi'(\underline{\mu}(\mu_1))} - \frac{\mu_2 - \underline{\mu}(\mu_1)}{\phi'(\overline{\mu}(\mu_1))}] \end{aligned}$$

Since  $\frac{\partial V_{\mu_1\mu_1}(\mu_1,\mu_2)}{\partial \mu_2} < 0$ , we only need to show that (10) holds for  $\mu_2 = \underline{\mu}(\mu_1)$ :

$$\mu_1^2 (1 - \mu_1)^2 V_{\mu_1 \mu_1}(\mu_1, \underline{\mu}(\mu_1)) / 2\sigma^2 c \le 1$$
  

$$\Leftrightarrow \frac{\mu_1^2 (1 - \mu_1)^2}{[\bar{\mu}(\mu_1) - \mu(\mu_1)]^2} \frac{-1}{\phi'(\mu(\mu_1))} \le 1$$
(12)

Let's first show that  $\underline{\mu}(\mu^{**}) \leq 1/2$  by contradiction. Suppose instead  $\underline{\mu}(\mu^{**}) > 1/2$ .

$$\begin{split} p - \mu^{**} &= \frac{\bar{\mu}(\mu^{**}) + \underline{\mu}(\mu^{**})}{2} \\ \Leftrightarrow \ p - \mu^{**} &= \frac{\mu^{**} + \underline{\mu}(\mu^{**})}{2} \\ \Leftrightarrow \ \underline{\mu}(\mu^{**}) &= 2p - 3\mu^{**} \end{split}$$

Hence,  $2p - 3\mu^{**} > 1/2 \Rightarrow \mu^{**} < \frac{2}{3}p - \frac{1}{6}$ . Since  $\phi(x)$  is strictly decreasing in x, the first equation of (9) implies

$$\begin{split} \frac{1}{2\sigma^2 c} = & \phi(\underline{\mu}(\mu^{**})) - \phi(\mu^{**}) \\ & < \phi(1/2) - \phi(\frac{2}{3}p - \frac{1}{6}) \\ \Leftrightarrow c > & \frac{1}{2\sigma^2[\phi(1/2) - \phi(\frac{2}{3}p - \frac{1}{6})]} \end{split}$$

A contradiction! Therefore,  $\underline{\mu}(\mu^{**}) \leq 1/2$ . Since  $\underline{\mu}(\mu_1)$  is decreasing in  $\mu_1$ , we have  $\underline{\mu}(\mu_1) \leq 1/2$ ,  $\forall \mu \in [\mu^{**}, 1]$ . One can see that the LHS of (12),  $\frac{\mu_1^2(1-\mu_1)^2}{[\overline{\mu}(\mu_1)-\underline{\mu}(\mu_1)]^2} \frac{-1}{\phi'(\underline{\mu}(\mu_1))}$ , decreases in  $\mu_1 \in [\mu^{**}, 1]$ . And we know that (12) holds for  $\mu_1 = \mu^{**}$  (we have shown that (10) and thus (12) hold for  $\forall \mu_1 \in [\mu^{**}, 1]$ .

Proof of Proposition 2. We have derived  $(D_1)$  in the proof of Proposition 1. It implies immediately that  $\underline{\mu}'(\mu) < 0$  for  $\mu \in (\mu^*, \mu^{**}]$ . For  $\mu \in [\mu^{**}, 1]$ , by the implicit function theorem, we have:

$$\begin{bmatrix} \bar{\mu}'(\mu) \\ \underline{\mu}'(\mu) \end{bmatrix} = - \begin{bmatrix} -\phi'(\bar{\mu}(\mu)) & \phi'(\underline{\mu}(\mu)) \\ -\psi'(\bar{\mu}(\mu)) & \psi'(\underline{\mu}(\mu)) \end{bmatrix}^{-1} \cdot \begin{bmatrix} 0 \\ \frac{1}{2\sigma^2 c} \end{bmatrix}$$
$$= \begin{bmatrix} \frac{1}{2\sigma^2 c} \frac{1}{\phi'(\bar{\mu}(\mu))[\bar{\mu}(\mu)-\underline{\mu}(\mu)]} \\ \frac{1}{2\sigma^2 c} \frac{1}{\phi'(\underline{\mu}(\mu))[\bar{\mu}(\mu)-\underline{\mu}(\mu)]} \end{bmatrix} = \begin{bmatrix} \frac{\phi(\underline{\mu}(\mu))-\phi(\bar{\mu}(\mu))}{\phi'(\bar{\mu}(\mu))[\bar{\mu}(\mu)-\underline{\mu}(\mu)]} & < 0 \\ \frac{\phi(\underline{\mu}(\mu))-\phi(\bar{\mu}(\mu))}{\phi'(\underline{\mu}(\mu))[\bar{\mu}(\mu)-\underline{\mu}(\mu)]} & < 0 \end{bmatrix}$$

This gives us the expression for  $(\overline{D_2})$  and  $(\underline{D_2})$ . One can see from the negative sign of the derivative that both  $\mu(\mu)$  and  $\bar{\mu}(\mu)$  strictly decrease in  $\mu$ .

We now look at the width of the search region.

$$\begin{split} & [\bar{\mu}(\mu) - \underline{\mu}(\mu)]' \\ = & \frac{\phi(\underline{\mu}(\mu)) - \phi(\bar{\mu}(\mu))}{\phi'(\bar{\mu}(\mu))[\bar{\mu}(\mu) - \underline{\mu}(\mu)]} - \frac{\phi(\underline{\mu}(\mu)) - \phi(\bar{\mu}(\mu))}{\phi'(\underline{\mu}(\mu))[\bar{\mu}(\mu) - \underline{\mu}(\mu)]} \\ = & \frac{\phi(\underline{\mu}(\mu)) - \phi(\bar{\mu}(\mu))}{\bar{\mu}(\mu) - \underline{\mu}(\mu)} \left[ 1/\phi'(\bar{\mu}(\mu)) - 1/\phi'(\underline{\mu}(\mu)) \right] \\ = & \frac{\phi(\underline{\mu}(\mu)) - \phi(\bar{\mu}(\mu))}{\bar{\mu}(\mu) - \underline{\mu}(\mu)} \left[ \underline{\mu}(\mu)^2 (1 - \underline{\mu}(\mu))^2 - \bar{\mu}(\mu)^2 (1 - \bar{\mu}(\mu))^2 \right] \end{split}$$

One can see that  $\frac{\phi(\underline{\mu}(\mu)) - \phi(\bar{\mu}(\mu))}{\bar{\mu}(\mu) - \underline{\mu}(\mu)} > 0$ . So,  $[\bar{\mu}(\mu) - \underline{\mu}(\mu)]' > 0 \Leftrightarrow \underline{\mu}(\mu)^2 (1 - \underline{\mu}(\mu))^2 > \bar{\mu}(\mu)^2 (1 - \bar{\mu}(\mu))^2 \Leftrightarrow \underline{\mu}(\mu)(1 - \underline{\mu}(\mu)) > \bar{\mu}(\mu)(1 - \bar{\mu}(\mu)) \Leftrightarrow |\underline{\mu}(\mu) - 1/2| < |\bar{\mu}(\mu) - 1/2|$ . Thus, the width of the search region,  $\bar{\mu}(\mu) - \underline{\mu}(\mu)$ , increases in the belief,  $\mu$ , if and only if the quitting boundary is closer to 1/2 than the purchasing boundary. We know that  $\forall \mu \ge \mu^{**}$ ,  $p = \mu + \frac{\bar{\mu}(\mu) + \mu(\mu)}{2}$  due to the symmetry of the one-dimensional learning problem.<sup>8</sup> Therefore,

<sup>&</sup>lt;sup>8</sup> More specifically, the sum of the purchasing and quitting thresholds is zero when the price is zero in the one-

$$\begin{split} &\frac{\bar{\mu}(\mu) + \underline{\mu}(\mu)}{2} = p - \mu \geq 3/2 - 1 = 1/2 \\ \Rightarrow & \frac{\bar{\mu}(\mu) + \underline{\mu}(\mu)}{2} \geq 1/2 \\ \Leftrightarrow & \bar{\mu}(\mu) + \underline{\mu}(\mu) > 1 \\ \Leftrightarrow & |\underline{\mu}(\mu) - 1/2| < |\bar{\mu}(\mu) - 1/2|, \ \forall \mu \geq \mu^{**} \end{split}$$

Thus, the width of the search region,  $\bar{\mu}(\mu) - \underline{\mu}(\mu)$ , always increases in the belief  $\mu$ . Now suppose that  $\underline{\mu}(\mu) \ge 1/2$ , then  $\forall \mu \in (\mu^*, \mu^{**}]$ , we have

$$\begin{split} \underline{\mu}'(\mu) \stackrel{(D_1)}{=} & \frac{\phi(\underline{\mu}(\mu)) - \phi(\mu)}{\phi'(\underline{\mu}(\mu))[\mu - \underline{\mu}(\mu)]} \\ &= & \frac{-\phi'(\xi_1(\mu))[\mu - \underline{\mu}(\mu)]}{\phi'(\underline{\mu}(\mu))[\mu - \underline{\mu}(\mu)]} \ (\xi_1(\mu) \in (\underline{\mu}(\mu), \mu)) \\ &= & -\frac{\phi'(\xi_1(\mu))}{\phi'(\underline{\mu}(\mu))} \\ &< & -1, \end{split}$$

where the last inequality comes from the fact that the absolute value of  $\phi'(x) = -\frac{1}{x^2(1-x)^2}$  is strictly increasing in x for  $x \ge 1/2$ . Similarly,  $\forall \mu \in [\mu^{**}, 1]$ , we have

$$\begin{split} \underline{\mu}'(\mu) & \stackrel{(\underline{D}_2)}{=} \frac{\phi(\underline{\mu}(\mu)) - \phi(\bar{\mu}(\mu))}{\phi'(\underline{\mu}(\mu))[\bar{\mu}(\mu) - \underline{\mu}(\mu)]} \\ &= \frac{-\phi'(\xi_2(\mu))[\bar{\mu}(\mu) - \underline{\mu}(\mu)]}{\phi'(\underline{\mu}(\mu))[\bar{\mu}(\mu) - \underline{\mu}(\mu)]} \ (\xi_2(\mu) \in (\underline{\mu}(\mu), \bar{\mu}(\mu))) \\ &= -\frac{\phi'(\xi_2(\mu)}{\phi'(\underline{\mu}(\mu))} < -1 \\ \bar{\mu}'(\mu) & \stackrel{(\overline{D}_2)}{=} \frac{\phi(\underline{\mu}(\mu)) - \phi(\bar{\mu}(\mu))}{\phi'(\bar{\mu}(\mu))[\bar{\mu}(\mu) - \underline{\mu}(\mu)]} \\ &= \frac{-\phi'(\xi_3(\mu))[\bar{\mu}(\mu) - \underline{\mu}(\mu)]}{\phi'(\bar{\mu}(\mu))[\bar{\mu}(\mu) - \underline{\mu}(\mu)]} \ (\xi_3(\mu) \in (\underline{\mu}(\mu), \bar{\mu}(\mu))) \\ &= -\frac{\phi'(\xi_3(\mu))}{\phi'(\bar{\mu}(\mu))} > -1 \end{split}$$

dimensional optimal search strategy, as shown by Branco et al. (2012). It implies that the price equals to the average of the two boundaries. In our two-dimensional problem, the consumer only searches the more uncertain attribute when  $\mu \ge \mu^{**}$ . So, it can be translated to a one-dimensional search problem with the price p normalized to  $p - \mu$ .

Proof of Proposition 3. We have shown that the consumer will quit if the firm advertises attribute one and the attribute is bad. It happens with probability  $1 - \mu_1$ . With the complementary probability, the consumer purchases the product if  $\mu_2 \ge \bar{\mu}_2$ , searches for more information about attribute two if  $\underline{\mu}_2 < \mu_2 < \bar{\mu}_2$ , and quit if  $\mu_2 \le \underline{\mu}_2$ , according to section 3.1. When the consumer searches for more information about attribute two, by Dynkin's lemma, one can see that the conditional purchasing probability is  $\frac{\mu_2 - \underline{\mu}_2}{\bar{\mu}_2 - \underline{\mu}_2}$ . So, the probability that the consumer purchases the product is:

$$P_{1}(\mu_{1},\mu_{2}) = \begin{cases} \mu_{1}, & \text{if } \mu_{2} \ge \bar{\mu}_{2} \\\\ \mu_{1} \cdot \frac{\mu_{2} - \mu_{2}}{\bar{\mu}_{2} - \mu_{2}}, & \text{if } \mu_{2} \in [\underline{\mu}_{2}, \bar{\mu}_{2}] \\\\ 0, & \text{if } \mu_{2} \le \underline{\mu}_{2} \end{cases}$$

Comparing equation (2) with equation (8), one can see that  $\underline{\mu}_2 = \underline{\mu}(1)$  and that  $\bar{\mu}_2 = \bar{\mu}(1)$ .  $\Box$ 

Proof of Proposition 4. We first consider  $\mu_1 \in [\mu^{**}, 1]$  and  $\mu_1 \geq \mu_2$ . Under this circumstance, the consumer only learns about attribute two until  $\mu_2$  hits either the purchasing boundary or the quitting boundary. As  $\mu_2$  is a martingale, by Dynkin's formula, we get:

$$P(\mu_1, \mu_2) := \mathbb{P}[\text{purchasing}|\text{starting at } (\mu_1, \mu_2)] = \frac{\mu_2 - \underline{\mu}(\mu_1)}{\overline{\mu}(\mu_1) - \underline{\mu}(\mu_1)}$$

Now we consider  $\mu_1 \in [\mu^*, \mu^{**}]$  and  $\mu_1 \ge \mu_2$ . The belief either hits  $(\mu^{**}, \mu^{**})$  and the consumer purchases the good or the belief hits  $\{(x, \underline{\mu}(x)) : x \in [\mu_1, \mu^{**})\} \cup \{(\underline{\mu}(x), x) : x \in [\mu_1, \mu^{**})\}$  and the consumer quits. To calculate the purchasing likelihood, let's first calculate the likelihood of the belief hitting  $(\mu_1, \underline{\mu}(\mu_1))$  before hitting the main diagonal  $(\mu_1, \mu_1), q(\mu_1, \mu_2)$ .

$$q(\mu_1, \mu_2) = \frac{\mu_1 - \mu_2}{\mu_1 - \mu(\mu_1)}$$

Now we calculate the probability of purchasing given belief  $(\mu, \mu)$ ,  $\tilde{P}(\mu)$  by considering the infinitesimal learning on attribute two. Noticing that  $q(\mu, \mu) = 0$ ,  $\frac{\partial q}{\partial \mu_1}|_{\mu_1 = \mu_2 = \mu} = \frac{1}{\mu - \underline{\mu}(\mu)}$ ,  $\frac{\partial q}{\partial \mu_2}|_{\mu_1 = \mu_2 = \mu} = \frac{1}{\mu - \underline{\mu}(\mu)}$ 

 $-\frac{1}{\mu-\underline{\mu}(\mu)}$ , we have:

$$\begin{split} \tilde{P}(\mu) &= \frac{1}{2} \mathbb{P}[\text{purchasing}|(\mu,\mu), d\mu \ge 0] + \frac{1}{2} \mathbb{P}[\text{purchasing}|(\mu,\mu), d\mu < 0] \\ &= \frac{1}{2} [1 - q(\mu + |d\mu|, \mu)] \tilde{P}(\mu + |d\mu|) + \frac{1}{2} [1 - q(\mu - |d\mu|, \mu)] \tilde{P}(\mu) \\ &= \tilde{P}(\mu) + \frac{|d\mu|}{2} \tilde{P}'(\mu) + |d\mu| \frac{\tilde{P}(\mu)}{\underline{\mu}(\mu) - \mu} + o(d\mu) \\ &\Rightarrow 0 = \frac{|d\mu|}{2} \left[ \tilde{P}'(\mu) + 2 \frac{\tilde{P}(\mu)}{\underline{\mu}(\mu) - \mu} \right] + o(d\mu) \\ &\Rightarrow \frac{\tilde{P}'(\mu)}{\tilde{P}(\mu)} = -\frac{2}{\underline{\mu}(\mu) - \mu}, \ \forall \mu \in (\mu^*, \mu^{**}) \end{split}$$

, where the last equality comes from dividing the previous equation by  $|d\mu|$  and take the limit of  $d\mu$  to 0. Together with the initial condition  $\tilde{P}(\mu^{**}) = 1$ , we obtain:

$$\tilde{P}(\mu) = e^{-\int_{\mu}^{\mu^{**}} \frac{2}{x-\underline{\mu}(x)} dx}$$

In sum, the purchasing likelihood when  $\mu_1 \ge \mu_2$  and  $\mu_1 \in (\mu^*, \mu^{**})$  is:

$$P(\mu_1, \mu_2) = \mathbb{P}[\text{purchasing}|\text{starting at }(\mu_1, \mu_2)] = [1 - q(\mu_1, \mu_2)]\tilde{P}(\mu_1) = h(\mu_1, \mu_2)\tilde{P}(\mu_1)$$

, where  $h(\mu_1, \mu_2) = \frac{\mu_2 - \underline{\mu}(\mu_1)}{\mu_1 - \underline{\mu}(\mu_1)}$ .

By symmetry, the purchasing likelihood when  $\mu_1 < \mu_2$  and  $\mu_2 \in (\mu^*, \mu^{**})$  is:

$$P(\mu_1, \mu_2) = P(\mu_2, \mu_1) = [1 - q(\mu_2, \mu_1)]\tilde{P}(\mu_2) = h(\mu_2, \mu_1)\tilde{P}(\mu_2)$$

Proof of Proposition 5. One can see that the consumer will not purchase the product if  $\mu_1 \leq \underline{\mu}(1)$ , even if the firm advertises one attribute which turns out to be good. So, the firm does not advertise if  $\mu_1 \leq \underline{\mu}(1)$ . Also, the consumer will purchase the product for sure if  $\mu_2 \geq \overline{\mu}(\mu_1)$  without advertising. So, the firm does not advertise if  $\mu_2 \geq \overline{\mu}(\mu_1)$ . We now look at other cases. (1)  $\mu_1 > \underline{\mu}(1)$  and  $\mu_2 \leq \underline{\mu}(1)$  (Region  $I_1$  and  $I_2$ )

The consumer will never purchase the product if the firm advertises attribute one or does not advertise. In contrast, the consumer may purchase theproduct if the firm advertises on attribute two. The consumer will not purchase if attribute two is bad. However, if attribute two is good, the consumer will purchase the product immediately in the region  $I_2$ , and will search for information about attribute one in the region  $I_1$ . In the region  $I_1$ , the consumer will purchase the product after receiving enough positive information. So, the purchasing likelihood is strictly positive. Hence, the firm advertises attribute two.

(2)  $\mu_1 \in (\underline{\mu}(1), \overline{\mu}(1)]$  and  $\mu_2 > \underline{\mu}(1)$  (Region  $I_3$ )

The purchasing probability is zero if the firm does not advertise, and is positive if the firm advertises either attriutes. Thus, we need to compare the purchasing likelihoods between advertising attribute one and attribute two.

$$P_{1}(\mu_{1},\mu_{2}) = \mu_{1} \cdot \frac{\mu_{2} - \underline{\mu}(1)}{\overline{\mu}(1) - \underline{\mu}(1)}$$
$$P_{2}(\mu_{1},\mu_{2}) = \mu_{2} \cdot \frac{\mu_{1} - \underline{\mu}(1)}{\overline{\mu}(1) - \underline{\mu}(1)}$$
$$\stackrel{\mu_{1} \ge \mu_{2}}{\ge} P_{1}(\mu_{1},\mu_{2}),$$

where the inequality is strict if  $\mu_1 > \mu_2$ . So, the firm advertises attribute two.

(3)  $\mu_1 > \overline{\mu}(1)$  and  $\mu_2 \in (\underline{\mu}(1), \overline{\mu}(\mu))$  (Region  $I_4$ , the diagonal striped black region, and the white search region)

To characterize the advertising strategy, we need to determine two things. First, whether the firm wants to advertise. Second, whether the firm prefers advertising attribute one or two, conditional on advertising.

We first compare advertising attribute one and two.

$$P_{1}(\mu_{1},\mu_{2}) = \mu_{1} \cdot \frac{\mu_{2} - \underline{\mu}(1)}{\overline{\mu}(1) - \underline{\mu}(1)}$$
$$P_{2}(\mu_{1},\mu_{2}) = \mu_{2}$$

$$P_{1}(\mu_{1},\mu_{2}) > P_{1}(\mu_{1},\mu_{2}) \Leftrightarrow \frac{\mu_{2}-\underline{\mu}(1)}{\overline{\mu}(1)-\underline{\mu}(1)} > \frac{\mu_{2}}{\mu_{1}}$$
$$\Leftrightarrow \mu_{2} > \frac{\underline{\mu}(1)\mu_{1}}{\mu_{1}-\overline{\mu}(1)+\underline{\mu}(1)} := \tilde{\mu}(\mu_{1})$$

So, the firm prefers advertising attribute one to advertising attribute two if and only if  $\mu_2 > \tilde{\mu}(\mu_1)$ . One can see that  $\tilde{\mu}(\mu_1)$  decreases in  $\mu_1$ .

We then determine whether the firm wants to advertise or not. If the belief is below the purchasing boundary, the firm always prefers advertising because the consumer will never purchase without advertising. Now suppose the belief is in the search region,  $\mu_1 \in [\mu^{**}, 1]$  and  $\mu_2 \in [\bar{\mu}(\mu_1), \mu_1]$ . According to Proposition 4, the purchasing likelihood without advertising is:

$$P(\mu_1, \mu_2) = \frac{\mu_2 - \underline{\mu}(\mu_1)}{\overline{\mu}(\mu_1) - \underline{\mu}(\mu_1)}$$

If the firm advertises attribute one, the purchasing likelihood is:

$$P_1(\mu_1, \mu_2) = \begin{cases} \mu_1 \cdot \frac{\mu_2 - \underline{\mu}(1)}{\overline{\mu}(1) - \underline{\mu}(1)}, & \text{if } \mu_2 < \overline{\mu}(1) \\ \\ \mu_1, & \text{if } \mu_2 \ge \overline{\mu}(1) \end{cases}$$

If the firm advertises attribute two, the purchasing likelihood is:

$$P_2(\mu_1,\mu_2) = \mu_2$$

Observe that  $P(\mu_1, \underline{\mu}(\mu)) = 0$ ,  $P(\mu_1, \underline{\mu}(\mu)) = 1$ ,  $P_1(\mu_1, \underline{\mu}(1)) = 0$ ,  $P_1(\mu_1, \overline{\mu}(\mu)) = \mu_1$ , and  $\underline{\mu}(1) \leq \underline{\mu}(\mu)$ . By (quasi-) linearity of the purchasing likelihood, one can see that  $P(\mu_1, \mu_2)$ crosses max{ $P_1(\mu_1, \mu_2), P_2(\mu_1, \mu_2)$ } once as  $\mu_2$  increases, fixing a  $\mu_1$ . Hence, there exists  $\hat{\mu}(\mu_1) \in [\tilde{\mu}(\mu_1), \bar{\mu}(\mu_1))$  such that the firm does not advertise if and only if  $\mu_2 \geq \hat{\mu}(\mu_1)$ .

The role of advertising follows from the consumer's strategy characterized in section 3.

## References

Amaldoss, W., & He, C. (2010). Product variety, informative advertising, and price competition. Journal of Marketing Research, 47(1), 146-156.

Amaldoss, W., & He, C. (2016). Does informative advertising increase market Price? An experimental investigation. Customer Needs and Solutions, 3, 63-80.

Anderson, S. P., Renault, R. (2006). Advertising content. American Economic Review, 96(1), 93-113.

Anderson, S. P., Renault, R. (2009). Comparative advertising: disclosing horizontal match information. The RAND Journal of Economics, 40(3), 558-581.

Arbatskaya, M. (2007). Ordered search. The RAND Journal of Economics, 38(1), 119-126.

Armstrong, M., Zhou, J. (2011). Paying for prominence. The Economic Journal, 121(556), F368-F395.

Armstrong, M., Vickers, J., Zhou, J. (2009). Prominence and consumer search. The RAND Journal of Economics, 40(2), 209-233.

Bar-Isaac, H., Caruana, G., & Cuñat, V. (2010). Information gathering and marketing. Journal of Economics & Management Strategy, 19(2), 375-401.

Bar-Isaac, H., Caruana, G., & Cuñat, V. (2012). Information gathering externalities for a multi-attribute good. The Journal of Industrial Economics, 60(1), 162-185.

Berman, R., Oery, A., & Zheng, X. (2023). Influence or advertise: The role of social learning in influencer marketing. Available at SSRN 4324888.

Bhardwaj, P., Chen, Y., & Godes, D. (2008). Buyer-initiated vs. seller-initiated information revelation. Management Science, 54(6), 1104-1114.

Bolton, P., & Harris, C. (1999). Strategic experimentation. Econometrica, 67(2), 349-374.

Bordalo, P., Gennaioli, N., Shleifer, A. (2013). Salience and consumer choice. Journal of Political Economy, 121(5), 803-843.

Branco, F., Sun, M., Villas-Boas, J. M. (2012). Optimal search for product information. Management Science, 58(11), 2037-2056.

Branco, F., Sun, M., Villas-Boas, J. M. (2016). Too much information? Information provision

and search costs. Marketing Science, 35(4), 605-618.

Bronnenberg, B. J., Kim, J. B., & Mela, C. F. (2016). Zooming in on choice: How do consumers search for cameras online?. Marketing science, 35(5), 693-712.

Butters, G. R. (1977). Equilibrium Distributions of Sales and Advertising Prices. The Review of Economic Studies, 44(3), 465-491.

Chaimanowong, W., Chen Q., & Yao, Y. (2024). Consumer Gradual Learning and Firm Nonstationary Pricing. Working Paper

Chatterjee, P., & Zhou, B. (2021). Sponsored content advertising in a two-sided market. Management Science, 67(12), 7560-7574.

Crandall, M. G., Ishii, H., Lions, P. L. (1992). User's guide to viscosity solutions of second order partial differential equations. Bulletin of the American mathematical society, 27(1), 1-67.

De Corniere, A. (2016). Search advertising. American Economic Journal: Microeconomics, 8(3), 156-188.

Dixit, A. (1993). The art of smooth pasting. Harwood Academic Publishers: Chur, Switzerland. Dukes, A., & Liu, L. (2016). Online shopping intermediaries: The strategic design of search environments. Management Science, 62(4), 1064-1077.

Esteban, L., Gil, A., & Hernandez, J. M. (2001). Informative advertising and optimal targeting in a monopoly. The Journal of Industrial Economics, 49(2), 161-180.

Fudenberg, D., Strack, P., & Strzalecki, T. (2018). Speed, accuracy, and the optimal timing of choices. American Economic Review, 108(12), 3651-3684.

Gardete, P., & Hunter, M., (2024). Multiattribute Search: Empirical Evidence and Information Design. Available at SSRN: http://dx.doi.org/10.2139/ssrn.3180811

Grossman, S. J. (1981). The informational role of warranties and private disclosure about product quality. The Journal of Law and Economics, 24(3), 461-483.

Grossman, G. M., & Shapiro, C. (1984). Informative advertising with differentiated products. The Review of Economic Studies, 51(1), 63-81.

Häubl, G., & Trifts, V. (2000). Consumer decision making in online shopping environments: The effects of interactive decision aids. Marketing science, 19(1), 4-21.

Hauser, J. (2011). A marketing science perspective on recognition-based heuristics (and the

fast-and-frugal paradigm). Judgment and Decision Making, 6(5), 396-408.

Iyer, G., Soberman, D., & Villas-Boas, J. M. (2005). The targeting of advertising. Marketing Science, 24(3), 461-476.

Jerath, K., & Ren, Q. (2021). Consumer rational (in) attention to favorable and unfavorable product information, and firm information design. Journal of Marketing Research, 58(2), 343-362.

Jerath, K., & Ren, Q. (2023). Consumer search and product returns. Working paper.

Jeziorski, P., Moorthy, S. (2018). Advertiser prominence effects in search advertising. Management science, 64(3), 1365-1383.

Ke, T. T., & Lin, S. (2020). Informational complementarity. Management Science, 66(8), 3699-3716.

Ke, T. T., Shen, Z. J. M., Villas-Boas, J. M. (2016). Search for information on multiple products. Management Science, 62(12), 3576-3603.

Ke, T. T., Villas-Boas, J. M. (2019). Optimal learning before choice. Journal of Economic Theory, 180, 383-437.

Kőszegi, B., Szeidl, A. (2013). A model of focusing in economic choice. The Quarterly journal of economics, 128(1), 53-104.

Kuksov, D., & Lin, Y. (2010). Information provision in a vertically differentiated competitive marketplace. Marketing Science, 29(1), 122-138.

Kuksov, D., Prasad, A., & Zia, M. (2017). In-store advertising by competitors. Marketing Science, 36(3), 402-425.

Kuksov, D., Shachar, R., & Wang, K. (2013). Advertising and consumers' communications. Marketing Science, 32(2), 294-309.

Kuksov, D., Villas-Boas, J. M. (2010). When more alternatives lead to less choice. Marketing Science, 29(3), 507-524.

Lauga, D. O., Ofek, E., & Katona, Z. (2022). When and how should firms differentiate? Quality and advertising decisions in a duopoly. Journal of Marketing Research, 59(6), 1252-1265.

Lewis, T. R., Sappington, D. E. (1994). Supplying information to facilitate price discrimination. International Economic Review, 309-327.

Liao, X. (2021). Bayesian persuasion with optimal learning. Journal of Mathematical Eco-

nomics, 97, 102534.

Liu, L., & Dukes, A. (2013). Consideration set formation with multiproduct firms: The case of within-firm and across-firm evaluation costs. Management Science, 59(8), 1871-1886.

Mayzlin, D., Shin, J. (2011). Uninformative advertising as an invitation to search. Marketing science, 30(4), 666-685.

Meurer, M., & Stahl II, D. O. (1994). Informative advertising and product match. International Journal of Industrial Organization, 12(1), 1-19.

Milgrom, P. R. (1981). Good news and bad news: Representation theorems and applications. The Bell Journal of Economics, 380-391.

Morris, S., & Strack, P. (2019). The wald problem and the relation of sequential sampling and ex-ante information costs. Available at SSRN 2991567.

Moscarini, G., Smith, L. (2001). The optimal level of experimentation. Econometrica, 69(6), 1629-1644.

Nelson, P. (1974). Advertising as information. Journal of political economy, 82(4), 729-754.

Ngwe, D., Ferreira, K. J., & Teixeira, T. (2019). The impact of increasing search frictions on online shopping behavior: Evidence from a field experiment. Journal of Marketing Research, 56(6), 944-959.

Pease, M. (2023). Shopping for Information: Implications of Consumer Learning for Optimal Pricing and Product Design. The Journal of Industrial Economics, 71(3), 883-923.

Renault, R. (2015). Advertising in markets. In Handbook of Media Economics (Vol. 1, pp. 121-204). North-Holland.

Roy, S. (2000). Strategic segmentation of a market. International Journal of Industrial Organization, 18(8), 1279-1290.

Seiler, S. (2013). The impact of search costs on consumer behavior: A dynamic approach. Quantitative Marketing and Economics, 11, 155-203.

Shaffer, G., & Zettelmeyer, F. (2004). Advertising in a distribution channel. Marketing Science, 23(4), 619-628.

Shaffer, G., & Zettelmeyer, F. (2009). Comparative advertising and in-store displays. Marketing Science, 28(6), 1144-1156.

Shapiro, J. M. (2006). A 'memory-jamming' theory of advertising. Available at SSRN 903474. Shen, Q., & Miguel Villas-Boas, J. (2018). Behavior-based advertising. Management Science, 64(5), 2047-2064.

Shin, J. (2005). The role of selling costs in signaling price image. Journal of Marketing Research, 42(3), 302-312.

Shin, J., & Wang, C. Y. (2024). The role of messenger in advertising content: Bayesian persuasion perspective. Marketing Science.

Soberman, D. A. (2004). Additional learning and implications on the role of informative advertising. Management Science, 50(12), 1744-1750.

Stahl II, D. O. (1994). Oligopolistic pricing and advertising. Journal of economic theory, 64(1), 162-177.

Stigler, G. J. (1961). The economics of information. Journal of Political Economy, 69(3), 213-225.

Stivers, A., & Tremblay, V. J. (2005). Advertising, search costs, and social welfare. Information Economics and Policy, 17(3), 317-333.

Sun, M. (2011). Disclosing multiple product attributes. Journal of Economics & Management Strategy, 20(1), 195-224.

Ursu, R. M., Wang, Q., Chintagunta, P. K. (2020). Search duration. Marketing Science, 39(5), 849-871.

Ursu, R. M., Zhang, Q., & Honka, E. (2023). Search gaps and consumer fatigue. Marketing Science, 42(1), 110-136.

Villas-Boas, J. M. (1993). Predicting advertising pulsing policies in an oligopoly: A model and empirical test. Marketing Science, 12(1), 88-102.

Villas-Boas, J. M. (1994). Sleeping with the enemy: Should competitors share the same advertising agency?. Marketing Science, 13(2), 190-202.

Wang, C. (2017). Advertising as a search deterrent. The RAND Journal of Economics, 48(4), 949-971.

Weitzman, M. L. (1979). Optimal search for the best alternative. Econometrica: Journal of the Econometric Society, 641-654.

Wernerfelt, B. (1990). Advertising content when brand choice is a signal. Journal of Business, 91-98.

Wolinsky, A. (1986). True monopolistic competition as a result of imperfect information. The Quarterly Journal of Economics, 101(3), 493-511.

Xu, L., Chen, J., Whinston, A. (2010). Oligopolistic pricing with online search. Journal of Management information systems, 27(3), 111-142.

Yao, Y. (2023). Dynamic persuasion and strategic search. Management Science.

Zhu, Y., Dukes, A. (2017). Prominent attributes under limited attention. Marketing Science, 36(5), 683-698.